

# confidence in compromised sites Tapered Short Implants

BioHorizons Tapered Short implants are available in 6 and 7.5mm lengths, offering a solution for cases with limited vertical bone height and minimizing the need for bone grafting. The implant design features an aggressive thread profile and tapered body for primary stability, even in compromised situations. A platform-switched, dual-affinity, Laser-Lok® surface offers crestal bone retention and a connective tissue attachment for flexible placement in uneven ridges.

For more information, contact BioHorizons Customer Care: 888.246.8338 or shop online at www.biohorizons.com













# PUBLISHED BY THE AMERICAN ACADEMY OF IMPLANT DENTISTRY / SPRING 2018

aaid.com

New Members

Ad Index

New Student Members

Continuing Education Bite

56

57

58

62

	Lead Stories	
4	Editors Notebook Recognizing the Considerable Values in our Profession	
6	President's Message Time Flies, But Planning Is Moving Full Steam Ahead	
10	Industry News	
14	COVER STORY: 30 Years of Training and Trust	
19	Twelve Dental Disciples and Hurricane Maria	
22	Voices From AAID MaxiCourse® Programs Around the World	
26	Legal Bite One Surface Audits	
28	Business Bite Don't Struggle With Implant Case Acceptance	
30	Clinical Bite A Brief Review and Update of MRONJ	
34	JOI Sampler	
	AAID News	
38	Featured MaxiCourse® Chicago MaxiCourse®	
40	Academy News Participate in AAID's 67th Annual Conference ePosters Table Clinics Nominations Sought for Honored Fellows AAID Visits ASDA Associate Fellow Examination Schedule Gershkoff/Goldberg Memorial Set Up a Bite of Education at Your School! Isaih Lew Memorial Research Award Decoding Digital Dentistry Preview Smiley Again Phillips Honored Thank You to AAID Foundation Donors 2018 Candidates for Credentialed Membership	

## **EDITOR'SNOTEBOOK**



By James E. Ference, DMD, MBA, AFAAID, DABOI/ID Editor, AAID News

# Recognizing the Considerable Values in our Profession

Warren Buffet has said one of the most important lessons he was taught was to appreciate that "price is what you pay but value is what you get." Knowing the difference is important and Indeed, great values abound in all areas of our lives.

For instance, we can rent the space we need on a commercial aircraft that costs up to \$400 million for a few hundred dollars and get across the country or even to the other side of the globe for not much more.

Our profession also offers us great values as well.

I was recently re-reading material from a book authored by the late Dr. Carl Misch. Like many of the texts in our profession, the price was somewhere around \$300. It is positively packed with important information that took a lifetime of experience and effort to acquire. If you can learn, master, and utilize that kind of material, I believe it will change your life. Financially speaking, the present value of the stream of income possible with the improvements in your professional skills from that \$300 book is probably at least several hundred thousand dollars and possibly much more!

Years ago, I told Carl he should have saved us all a lot of time and just dipped every book in highlighter because nearly every sentence is important and worth the time it takes to learn. Many other authors are similarly talented and hence the opportunities are numerous and immense. After all, the knowledge you acquire will largely determine your value in the dental marketplace.

And so it is with this month's topic, the Maxicourse®.

If one identifies a well taught program with dedicated, experienced and skilled teachers, and if one becomes a devoted student, the value that can be acquired is, as they say, priceless. If you become proficient at the broad range of skills necessary to practice implantology, you will greatly enhance your skills in many related areas of our profession. If you further develop a mentor relationship, then you may well multiply the value many times over.

Learning the art and science of bone growth and manipulation, becoming competent at soft tissue grafting, mastering prosthodontic techniques, acquiring the needed surgical skills and understanding considerations that are involved in esthetics has carry-over benefits in nearly every phase of dentistry.

When a patient enters your practice with a problem that diminishes his enjoyment of life, you will be capable of helping by exercising the professional judgement that only comes from a multidisciplinary view of the broad spectrum of options that exist. A narrow set of skills frequently just doesn't allow for that insight. There is, I believe, no area of dentistry whose mastery more fully develops one's capability than implantology.

Every form of appropriate education will pay you dividends in not only income, but professional satisfaction for the rest of your life. If you're looking for value, spend less time with the *Wall Street Journal* and more time maximizing your professional talents.

Do YOU have ideas, strategies, comments, or observations that you want to share with your colleagues? Send them to me at editor@aaid.com.



# Experience the Difference

Nothing to **lose** but the **Osteotome** and the **Hammer**, the **Barbaric Drill Bits**, and the **guessing game**.



Optimize your efficiency.\* One surgery at a time. Your patients deserve it.

# Densah® Bur Technology

**Innovation that ignites Confidence** 

<sup>\*</sup>Johnson E, Huwais S. Osseodensification increases primary implant stability and maintains high ISQ values during first six weeks of healing. Poster presented at AAID Annual Conference; 2014 Nov 5-8; Orlando, FL.



#### **Experience the Difference at Our Osseodensification Hands-On Training**

Register Today at versah.com/training/

An Entire System of Minimally Invasive Procedures

Immediate Implant Placement

**Ridge Expansion** 

Densah® Sinus Lift

**Guided Expansion Graft** 



## PRESIDENT'SMESSAGE



David G. Hochberg, DDS, FAAID, DABOI/ID President, American Academy of Implant Dentistry

# Time Flies, But Planning Is Moving Full Steam Ahead

t is hard to believe that over six months have flown by and I am half way through my term. As always, the AAID is a busy place and your entire Executive Committee has been hard at work on your behalf since the October Annual Conference in San Diego. In November, I represented the AAID at the Annual Academy of General Dentistry's (AGD) Business Meeting in Chicago. I met with President Dr. Manuel Cordero and initiated the

I'm hopeful that everyone takes great pride in our hard work and effort over some 67 years to educate the profession and the desire to partner with us!

groundwork for collaborative activities that would be mutually beneficial for both organizations. We are fortunate that Max Moses is the executive director — he understands our history and what we can offer to the AGD's 40,000 members. In February, at the Chicago Dental Society's Midwinter Meeting, we spoke

about the AAID becoming their source for implant dentistry education and many other strategies. By working collaboratively, both the AAID and the AGD will increase their membership's exposure to each other's organization, raising awareness, which has the potential to increase membership.

I would also like to thank Cheryl Parker, our executive director, who scheduled time for us to meet with the AGD, the American Academy of Cosmetic Dentistry, and the American Dental Hygienists' Association. These meetings provided the leadership from both organizations the opportunity to discuss educational opportunities for their respective members in implant dentistry. I'm hopeful that everyone takes great pride in our hard work and effort over some 67 years to educate the profession and the desire to partner with us!

Additionally, the AAID began moving forward with another exciting initiative — the development of a newly branded patient website to raise public awareness about who we are and reasons why patients should seek out an AAID credentialed dentist. Both Drs. Larry Nalitt and Adam Foleck have worked hand-in-hand with the Public Relations Committee to bring this project to fruition. The site was launched at the beginning of April and I encourage you to take a look and familiarize yourself



Dr. David Hochberg, AAID President, and Tammy Filipiak, ADHA President, met February 2018 at the Chicago Dental Society Midwinter Meeting.

with it. While we educate our members, we too want to educate the public. Creating the demand for a dentist trained in implants who can provide expert, optimal care will also serve to have patients seek you out.

In February the Strategic Plan, "Big Topic," and the Board of Trustee meetings took place at the Diplomat Hotel, in Hollywood, Florida. Mary Byer, a strategy consultant, spent a half-day on our "big topic"—a review of where we are in attaining specialty status and the impact that this achievement would have on our Academy, its membership, and the public. We've been fighting this battle in the courts for approximately 25 years. This planning discussion was very informative. The strategic planning session followed; our AAID leadership was actively engaged in creating a three-year plan, designed to guide our actions and drive the Academy in a goal-oriented fashion. This will help create continuity amongst the officers as the leadership changes and as trustees complete their terms.

We finished the three-day marathon with our Board meeting, which is held three times a year. All agenda items



Dr. David Hochberg, AAID President, met with Dr. Maria Smith AGD Immediate Past President and Dr. Neil Gajjar, AGD President Elect, in February 2018 at the Chicago Dental Society Midwinter Meeting.

were acted on and the Academy appreciates all the personal time our trustees contribute to helping the AAID be a better organization to serve the needs of all our members.

Not to be left out of my summary of the past half-year was a trip to Dallas, Texas, the site of our next Annual Conference, September 26-29. I truly believe that our entire membership will experience an outstanding meeting. The schedule includes expert speakers and an outstanding main podium. Also, a two-day Dental Implant Team Network program will take place, offering CE for your entire staff.

The AAID has raised the bar this year by including our very first Keynote Speaker, Dr. Sanjay Gupta, CNN's Chief Medical Correspondent. He is a practicing neurosurgeon who plays an integral role in CNN's reporting on health and medical news for all of CNN's shows domestically and internationally. You don't want to miss this opportunity to hear Dr. Gupta's address. He also will participate in a program with the AAID Foundation that will take place immediately following his presentation. Check aaid.org/aaid2018 for more information.

As the year progresses we continue to move the AAID forward. With the assistance of our new executive director, our experienced AAID staff, and those new to our AAID Chicago headquarters, our legal support, and all the officers and trustees, the AAID's future looks bright.

I look forward to seeing you at our Southern District meeting in DC in June and at the 67th Annual Conference in Dallas in September.

It is an honor to continue to serve the members of the AAID.



**IMPLANTS** 



**Bone Expander Kit** 

SBE-01 Kit Only \$275

Compare at \$599 It is used for single implant

with narrow bone width or weak bone to expand bone or upgrade bone.







# Cortical Cancellous Mineralized Allograft



250-1000 Microns

Size	Your Price
0.5cc	\$40.00
1.0cc	\$56.00
2.5cc	\$83.00

## **Neomem FlexPlus Native Porcine** Peritoneum - Strong performance with a supple touch.

**Stronger**- Neomem® FlexPlus has 3 times the suture pull out strength compared to Bio-Gide and resorption time of 3-4 months.

**Supple-** Lack of memory means that Neomem® FlexPlus drapes and conforms to the defect site.

**Better Initial Resorption Rate-** Compared to Bio-Gide®, Neomem® FlexPlus initial in-vivo resorption profile suggests that Neomem® FlexPlus is more stable.

Less Inflamation- In-vivo testing also demonstrates that Neomem® FlexPlus produced a a lower level of early inflammation than Bio-Gide® and Neomem® FlexPlus shows a lower level of a giant cell response.

#### **Advantages**

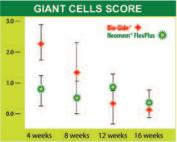
- · High suture pull out strenath
- · Excellent draping
- Lower inflamation
- 3-4 month resorption
- Easy
- handling

#### **Neomem Flex Plus**

- •15 x 20 mm \$92
- •20 x 30 mm \$115
- •30 x 40 mm







\*Published in Science, Technology, Innovation, Feb. 1-5, 2015. All trademarks are the property of their respective owners.



## Dr. Choukroun Soft Brushing Kit

This kit was designed by Dr. Joseph Choukroun to extend the flap without the need for incision. The concept of this product is to disorganize the collagen fibers of the fibrous periosteum. This reduces the stiffness of the flap allowing the flap to release farther. This kit does not cut anything at all. The flap is released as a result of the separation of the periosteum fibers.

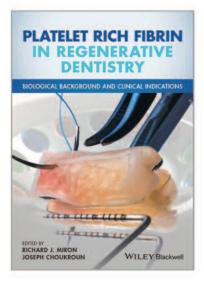
Kit Includes 5 Instruments:

- Regular Tip - Angulated Right Tip (Posterior)

- Medium Tip - Angulated Left Tip (Posterior)

- Large Tip

**\$550.00** SKU#ST-UP



# Platelet Rich Fibrin in Regenerative Dentistry

Biological Background and Clinical Indications
The first book devoted exclusively to the subject,
Platelet Rich Fibrin in Regenerative Dentistry

Platelet Rich Fibrin in Regenerative Dentistry offers comprehensive, evidence-based coverage of the biological basis and clinical applications of PRF in dentistry. Co-edited by a leading researcher in tissue regeneration and the inventor of the PRF technique, it brings together original contributions from expert international researchers and clinicians.





The newest Veinlite EMS Pro® is the most practical vein finder for general veins access in adults and children.

\$279.00



#### Rescue Fixed-Hybrid Prosthesis After an Implant Failure

Zest Dental Solutions introduced the LOCATOR F-Tx Fixed Attachment System that assists clinicians with fixed full-arch restorations by not requiring screws or cement to affix the prosthesis. The design of the LOCATOR F-Tx System also allows it to be the only immediate solution on the market today to rescue a fixed-hybrid prosthesis when an implant fails.

The LOCATOR F-Tx Fixed Attachment System includes a novel "snap-in" attachment that is picked up chairside, ensuring a passive fit, while working in harmony with existing screw-retained abutments saving both clinicians and patients substantial time, money and frustration. Replace a failed implant or rescue the prosthesis with this fixed-hybrid survival kit. www.zestdent.com/ftxtotherescue



#### PREAT Corporation: the Bidra Conversion Smart Polishing Cap

Existing polishing caps protect the inside of the coping, not the outside. With an extended metal rim, the Bidra Conversion Smart Polishing Cap fully protects both the inside and outside of the metal coping, preventing damage to the coping during pickup, trimming, polishing and finishing the prosthesis.

External rough areas attract food, plaque and bacteria and may lead to soft tissue inflammation and bone loss around the implants. Eliminate the headaches with the easy-to-use Bidra Conversion Smart Polishing Cap from PREAT Corporation.

www.preat.com 800-232-7732



# Hybridge Offers Experienced Implant Practitioners A Simpler Path to Full Arch

For new entrants to the full arch realm, Hybridge offers greater predictability through simplified protocols, coupled with day-to-day,



full-arch case mentoring support to increase clinical confidence with complex cases. For those clinicians already driving full arch through the practice, Hybridge delivers the ability to dramatically decrease chair time and complications, while delivering superior prosthetic outcomes. In an increasingly competitive full-arch marketplace, Hybridge clinicians enjoy the added economic advantages of increased profitability derived from the efficiencies of the streamlined workflow with the ability to expand patient access.

HybridgeNetwork.com 585-319-5400



# Proven, Predictable, Efficient



#### Special Introductory Offer:

Buy 25 Implants and Receive **FREE** Hahn Surgical and Prosthetic Kits (\$3,250 total savings).\*
Use coupon code XJM805 during checkout.



#### Why the Hahn™ Tapered Implant System?

- Clinically proven Designed by renowned implantologist Dr. Jack Hahn
- Safe and efficient Simplified surgical protocol with length-specific drills
- Precise control Pronounced thread pattern to engage bone where directed
- High primary stability Tapered body and buttress threads to maximize immediate load opportunities
- Guided surgery now available Fully guided from first drill to implant placement




I enjoy the versatility and simplification offered by the Hahn™ Tapered Implant. It is an implant system that can serve the needs of all dental implant practices. I use the Hahn implant for my full-arch implant cases, extraction with immediate placement, and healed ridge sites alike. The aggressive threads, high primary stability and the machined collar make it my favorite implant

system that I have used to date. The compatible connections make it easy and predictable to place as well as to restore with all the prosthetic options available in today's market.

- Philip J. Gordon, DDS, Host of "Dental Implant Practices" podcast

For more information 800-887-3580 hahnimplant.com

\*Price does not include shipping or applicable taxes. Offer expires May 31, 2018 Hahn Tapered Implant is a trademark of Prismatik Dentalcraft, Inc.





#### Gilleard Dental Marketing Announces Scheduler Training Program

It's a proven fact that a friendly, frontdesk staff trained in call scheduling can substantially increase the number of new patients for a practice. A successful scheduling ratio should be at least 70 to 80 percent of new patient calls that come in from good marketing and patient referrals. Receptionists who are not trained to be skilled in scheduling can inadvertently send prospective patients away in droves!

Gilleard Dental Marketing's Scheduler Training Program, which launched in January of 2018, was designed to ensure receptionists can schedule any type of new patient call and are able to handle queries such as prices, insurance questions and general treatment information with ease. Beyond provided scripts and flip charts, the core ability Gilleard teaches schedulers is how to understand the caller's needs and translate the call into a new patient scheduled. The result of this program is a reduced average marketing cost per new implant patient with a substantially increased monthly collection for the practice.

The key to Gilleard's success is their personalization of each sched-

uler's training.
Using a combination of call tracking and individualized program writing,
Gilleard's team



isolates the main areas for improvement within each scheduler enrolled in their program to customize one-onone sessions and ensure successful results. This invaluable program affordably can increase the success of any practice's marketing.

855-486-2410

info@gilleardmarketing.com www.GilleardDentalMarketing.com

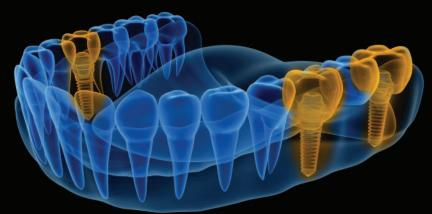


# Decoding Digital Dentistry

Understand how to decrease overhead, reduce treatment time and increase value to patients

Presented by AAID Southern and Northeast Districts

Earn up to 12 hours of CE



June 8 - 9, 2018

The Mayflower Hotel | Washington, DC

Register Now aaid.com/southern2018



American Academy of Implant Dentistry (AAID) is an ADA CERP Recognized Provider. ADA CERP is a service of the American Dental Association to assist dental professionals in identifying quality providers of continuing dental education. ADA CERP does not approve or endorse individual courses or instructors, nor does it imply acceptance of credit hours by boards of dentistry. AAID designates this activity for 12 continuing education credits. Concerns or complaints about a CE provider may be directed to the provider or to the Commission for Continuing Education Provider at ADA.org/CERP.




Approved PACE Program Provider FAGD/MAGD Credit. Approval does not imply acceptance by a state or provincial board of dentistry or AGD endorsement. The current term of approval extends from May 1, 2017 to April 30, 2021



Integrity
Implant System
By Tatum Surgical
By Tatum Surgical

Reasonably Priced for over 36 years.



**Zest Locators** 

Available in

all diameters

- Our unique tapered design is anatomically correct, enabling easier implant placement, while providing enhanced primary stability.
- Designed to be a single surgery implant, that preserves both crestal bone, and soft tissue.
- Simple abutment placement due to the soft tissue level connection.
- Internal pentagon offers 5 secure, and positive abutment positions.
- Strong, stable, and retrievable abutment design utilizing large retention screws (2.0mm and 2.5mm).
- Internal tapered abutment connection to reduce the abutment/ screw load.
- · A lab "Friendly" system throughout the world.

#### Designed for Simplicity, Engineered for Strength.

Tatum Integrity Implants feature an internal pentagon offering 5 secure, and positive abutment positions.



#### Ti Bases

Available in sizes 3.7 through 8.0 mm

#### Platform Switch Abutments

Available in angles 0°, 15° & 30°

#### Stock Abutments

Available in angles 0° & 15°

#### Integrity Implants

starting at:

\$150.00

Package includes Implant, Abutment, and Healing Cuff

#### Experience you can trust.

The combination of strength, reliability, 36 years of clinical service and reasonable pricing makes buying Tatum Implants a smart choice.

To place an order or to learn more about the full product line of the Tatum Integrity Implant System, Call Tatum Surgical today!

1-888-360-5550

or visit us online

TatumSurgical.com







Integrity Tapered Implant





For 30 years the AAID's MaxiCourse® has focused on improving all aspects of implant dentistry.

Over the course of 30 years, the American Academy of Implant Dentistry's (AAID) MaxiCourse® program has helped more than 4,000 multidisciplinary dentists, periodontists, prosthodontists, endodontists and oral surgeons become more proficient and up to date in all aspects of implant dentistry. Not only have these men and women completed more than 300 of the continuing education (CE) hours required to become an Associate Fellow, they have used their enhanced training and skillsets to improve the treatment and outcomes of many thousands of patients around the world.

# To guarantee success, the program would have to be all-inclusive, thus 'MaxiCourse®.'

The program was the brainchild of the late Dr. Terry Reynolds who, in the Summer 2013 issue of AAID News, recalled, "The MaxiCourse® started as a result of my experiences in giving continuing education courses on implant dentistry and finding that my programs, as well as others, were lacking in information connecting the relevant sciences to the art of implant placement and restoration."

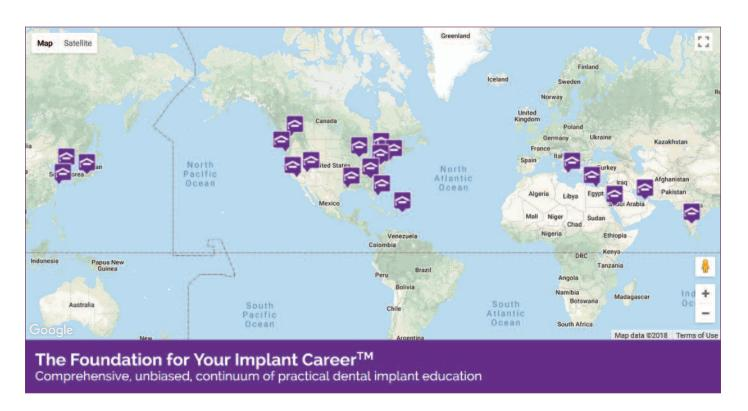
A member of the AAID's specialty application committee in 1987, Dr. Reynolds was charged with developing a comprehensive teaching program. "I knew that such a program would take a massive effort," he said. "To guarantee success, the program would have to be all-inclusive, thus 'MaxiCourse®.' It would also have to be university affiliated to add stature and AAID affiliated to help give the Academy stature as we were beginning to compete for specialty status."

Dr. Reynolds assembled a program that included didactic and participative courses taught by physicians and scientists specializing in anatomy, bone physiology, internal medicine and pharmacology. In

addition to these specialties relevant to implant dentistry, he also engaged dental labs, implant manufacturers and implant dentists to develop presentations on the implant modalities most commonly used at the time, covering everything related to diagnosis, treatment planning, surgical placement, grafting and restoration.

From the early days when the MaxiCourse® consisted primarily of lectures, with one-on-one consultations with various experts and specialists available to participants, the makeup of the course has grown, too. Today's MaxiCourse® programs usually include not only lectures by keynote AAID credentialed speakers, but hands-on laboratory work, cadaver studies and, oftentimes, treatment on actual patients. With over 21 locations world-wide, the AAID MaxiCourse® program has become the pinnacle of dental implant continuum educational programs.

Dr. John Minichetti, past president of the AAID, Director of the Las Vegas and New York AAID MaxiCourses®, knows first hand the importance of continuing education in order to become properly trained in treating implant patients. "Many of our participants tell us they chose the AAID MaxiCourse® because they want to have a comprehensive background in order to treat their patients better" says Dr. Minichetti. "Many of our



students have already taken a number of weekend courses and many even place implants already, but they need a more balanced approach with a scientific background in order to properly diagnose, create a treatment plan, perform surgery and reconstruct patients."

As advances in treatment, processes and procedures have occurred, a test construction committee that meets annually incorporates updated and relevant content based on participant feedback. Issues specific to any one of the MaxiCourses® are reviewed with that director. When exams are presented for credentialing and developing trends are noticed, the curriculum is reviewed and revisions based on those trends are incorporated. The curriculum as a whole is reviewed every four or five years and, if the curriculum changes based on that review, the updated curriculum is distributed among all of the course directors.

When asked what industry development has had the largest impact on the MaxiCourse®, the answer heard over and again is probably an obvious one: technology.

Technology's effect on all aspects of healthcare is well-known, frequently covered and constantly evolving. On a more profound level, though, digital technology's impact on implant dentistry started with CAD/CAM technology and the introduction of cone beam CT scans. Those lead directly to the ability to plan surgeries virtually and place implants in more controlled environments, which helped produce better outcomes in terms of implant longevity, patient comfort and satisfaction.

"[Technology] is a paradigm shift in the profession, and participants need to be exposed to this. It is the wave of the future."



Dr. Minichetti is the Director of the AAID/Las Vegas MaxiCourse®.

# Dr. Terry Reynolds — AAID pioneer, MaxiCourse® founder, professional and personal inspiration

**Dr. Terry Reynolds, 1942 - 2016** — not only developed the MaxiCourse®, he served as the first African-American president of the Academy and as a mentor to many young dentists beginning their careers.

One was **Dr. Bernee Dunson** of Atlanta, Georgia who, as founder and director of the Washington DC and mid-Atlantic MaxiCourse®, did so in honor of Dr. Reynolds. While in dental school Dr. Dunson was an assistant in Dr. Reynolds' practice. "He was a quiet giant," Dr. Dunson said. "I was a mentee looking for a mentor, and he was about giving to our profession. He was someone I respected as a gentleman and an educator, and in his

honor, I said to the Academy, 'Let me direct this program.'"

Another sign of the high esteem in which Dr. Reynolds is held by the AAID was the establishment of the Terry Reynolds Trailblazer Award in 2016. Recipients demonstrate



conspicuous leadership and innovation in the field of implant dentistry, inclusion, outreach and selflessness in fostering training, knowledge and compassion in the betterment of patient care worldwide.

Online communications and resources also helped to increase knowledge among participants and facilitators, extending the ability to learn about the importance of the MaxiCourse<sup>®</sup>.

"Digital technologies have allowed for the simplification of surgeries," said Dr. John da Silva, past president of the AAID and past presidents representative to the Board of Trustees. "As these processes have become more mainstream, the MaxiCourse® has responded by addressing new and emerging technologies. The evolution of the course has been in step with these developments."

Dr. Bernee Dunson, director of the newest MaxiCourse®, the Washington D.C. and mid-Atlantic MaxiCourse® at Howard University in Washington D.C., emphasizes the importance of digital technology in the course, and in the profession. "A significant part of the program will be digital, meaning platforming digital workflow, 3D imaging for diagnosis, design and treatment," he said. "It's a paradigm shift in the profession, and participants need to be exposed to this. It is the wave of the future."

"The concept of MaxiCourse® has enhanced the expertise of AAID members. It has led to more confident and successful patient treatment and by doing so, it has helped to establish the credentials of the Academy as authoritative." It also helped the AAID



A new AAID MaxiCourse® was approved in Japan in 2015, the first since 2012.



A 2013 lecture classroom at the Georgia Regents University/AAID MaxiCourse®.



Front row: Dr. Shankar Iyer (Iran course Advisor), Dr. Rahmani (Deputy of Education, ACECR TUMS Branch), Dr. Rahmani's wife, Dr. Mostafavi's daughter, wife, and son. Back row Dr. Frank LaMar (Iran MaxiCourse® Director) and Dr. Mostafavi (Iran Maxicourse® Clinical director). Picture has been taken after having an informal dinner in 2011.

obtain the right for implantologists in most states to advertise their AAID credentials.

Ultimately, of course, the real beneficiaries of the MaxiCourse® are the patients who are being treated.

"I would tell you that dentists who seeks advanced education and credentialing in any part of healthcare, especially implant dentistry will benefit along with their patients desiring their services," said AAID President, David G. Hochberg, DDS. "You earn the right to say to your patients that you've done something special to improve their lives. This creates trust and confidence."

Since the first MaxiCourse® in 1988, the program has grown to include 21 locations in nine countries, with over 300 professionals participating annually. One of the attendees of the first MaxiCourse®, held on the campus of what is now the Dental College of Georgia at Augusta University, was Dr. Hochberg, "Attending the very first MaxiCourse® changed my career and how I practiced dentistry," Dr. Hochberg said. "It has given me a wonderful history to look back on, impacting my patients in a manner I could have never dreamed of when I was a young graduate from Emory University School of Dentistry. It changed my life, and the lives of my patients, forever."

Brian Justice is a freelance writer in the Chicagoland area. If you have comments about this article, email aaid@aaid.com.



By Miriam Montes-Mock

They called themselves The Twelve
Disciples. It was before the atmospheric
devastation that left Puerto Rico in total darkness, powerless and unable to communicate—this group didn't know the life
changing experience they were about to
undergo. Neither did we.

The first session of the Puerto Rico AAID MaxiCourse® Program was scheduled to begin on September 8, 2017. Seventeen doctors were looking forward to engaging in what they heard was "a most exciting educational journey" mentored by Dr. Hilt Tatum and Dr. José Pedroza. The conference room was set to welcome them, and a second surgery suite was on its way to become furnished as a hospital room, in addition to the installation of new projectors, cameras and monitors. Seventeen name tags laid on the desk of the program coordinator.

Then Hurricane Irma arrived on September 6. The venue of the training program, as many other places on the island, remained without electric power. The program had to be rescheduled by one week, then a month. But 14 days after Irma, María demolished the daily lives, plans, wellbeing, and sense of security of more than three million



people. The Category 5 hurricane prostrated the island from East to West. At least, it seemed to do so. It blew its fury against us for 14 horrifying hours.

During the first days of the aftermath, the world knew more than we did. We felt like an atomic bomb exploded in the midst of our beautiful country. A reminiscence of those shocking movies about the end of the world crossed our minds. There was no green, no electricity, shattered houses, useless cell phones—destruction was everywhere. Getting fuel became an eight hour project, even at 4:00 a.m.; it took two hours to get inside an "impoverished" supermarket; another three hours to get cash from a bank;

five hours to wait in another lengthy line, sweating, for two bags of melting ice—finding water was a success story.

Survival mode became the daily way of Puerto Ricans for several long weeks. Uncertainty was the top concern for everyone in and outside of Puerto Rico.

Meanwhile, a leader rose among the 2017-2018 Class of the Puerto Rico MaxiCourse®. A chat room was created at once. Outside of two brothers and a business colleague, the rest of the participants had never met each other. But, "What are we going to do?" was everyone's concern.

Several options were discussed. Communication with the island was still a challenge as well as regaining normality from the overall damage. Brainstorming was activated. Dr. Pedroza spoke the intractable words: "We are beginning our first session in November, in Puerto Rico." His statement seemed extreme, but not for those who have met the resolute Puerto Rican Doctor.

Nine years ago, this training program was reopened after a

pilot program concluded in 2004. By then, with no word of mouth among doctors from the mainland and limited publicity, only three doctors enrolled in what later on became the Puerto Rico MaxiCourse®. No argument was strong enough to alter Dr. Pedroza's mind. His vision was intact. The training program will go on. "The Three Musketeers," a term of endearment for the doctors, were the accomplished pioneers of an unforgettable educational experience. From then on, 10 groups of doctors have shaped a unique learning environment for themselves and future groups. Each class conveys its own professional profile and group personality. Unknowingly, each one has continued to develop and improve the Puerto Rico MaxiCourse®. For attendees, the passion to learn is the distinctive common denominator. Other reasons our course has been a success is that small groups are an asset; the legendary experience and vitality of Dr. Tatum (even in his eighties); the skill, resilience and courage of Dr. Pedroza; and, the generosity of extraordinary mentors.









"We want to hear the Directors' opinion" about the pros and cons of coming to the wrecked island was the request of the doctors, already talking through the chat.

They never knew the extent of faith exercised by Dr. Pedroza. Twelve doctors decided to take the chance. "I cannot wait to experience the things you described" emailed "the spokesman" of the group to Dr. Tatum, in response to the mentor's fervor to teach.

During the first two months, didactic sessions were scheduled in a hotel room. Transportation was provided to protect them from driving without streetlights. An electric generator at the clinic supplied the power needed for the surgical procedures. During the first few months, most surgical patients came from Dr. Pedroza's clinic—lots of enthusiasm, detailed organization, flexibility and a bit of faith made it all happen.



So far the class has completed six intense sessions. In spite of some rescheduling and other challenges due to the hurricanes, they have fully participated in the following surgical procedures: five implant placements, one Ramus Frame, seven sinus augmentations, eight onlay bone grafts, four tissue grafts, and a nerve reposition.

Probably due to the many hazards they overcame as a group, the class has developed a unique cohesion. For them, the chat is an enriching classroom. They have decided to stay together in big houses rather than in hotels to intensify the learning opportunity among them.

The last day of the first session, we drove participants to Comerío, a devastated town in the mountains. Their spontaneous donations allowed us to buy food and water for 40 families. They saw unbelievable destruction and chaos. They also embraced wounded families. Some cried.

It is obvious they came here for a bigger reason. No wonder they called themselves *The Twelve Disciples*.







The pictures in this article were taken during the trip we made to some affected areas of Comerío, a town in the mountainous area of Puerto Rico. The 2017-2018 class of the Puerto Rico MaxiCourse® spontaneously donated money that was used to buy food and water for affected families. The group of doctors visited devastated places and handed themselves the donations to families from Comerío.

# Voices from AAID MaxiCourse® Programs Around the World

As the MaxiCourse® celebrates 30 years, AAID News wondered what makes these programs unique. When choosing a program, we hope you use this information in the decision-making process. For this issue, an additional feature on the Chicago MaxiCourse® starts on Page 38 and a full list of programs can be found on Page 58.

#### China MaxiCourse®

Program Active: One year

What makes your program unique? We just completed our first year of program last month with 39 participants. We work with world-renowned speakers who provide at least one- to two-day lectures as well as a hands-on workshop.

We also collaborate with the Loma Linda University Continuing Education Department and the Implant Dentistry Department. Our participants travel to the United States and attend a one-week, live-surgery demonstration course at Loma Linda University. Our students believe that the course helped them raise their implant knowledge and skills to a totally different level. Having close contact with world-class experts was very inspiring and motivates them to improve.

#### MaxiCourse® Malta

Program Active: First class starting Fall 2018
What makes your program unique? The AAID Maxi
Course Malta will be initiating course work this Fall 2018
to cover topics that will assist attendees with materials
needed for the AAID Associate Fellow written and oral
examinations. Malta is located in the Mediterranean Sea
between Sicily and North Africa and is an undiscovered
island country loaded with ancient and 20th century history. It was used by Stephen Decatur as a safe haven for
the U.S. Navy during the Barbary Coast Wars.

#### MaxiCourse® Asia-India, UAE

Program Active: 15 years

What makes your program unique? The first overseas MaxiCourse® to include a clinical training program. Graduates of our program have hailed from over 28 countries.



#### Things our attendees have said:

"Thank you for this amazing journey at the AAID MaxiCourse®. You have been an inspiration to us all, imparting your knowledge and answering all our questions."

— Dr. Mariam Khan

"It's not often that one is gifted with the opportunity to meet someone who transforms their life and introduces a fresh new perspective."

— Dr. Yashoda Ashok

"A teacher takes a hand, opens the mind, and teaches the heart."

— Dr. Tarana Chenagappa

# Ti-MAX Implant MaxiCourse® (Waterloo, Ontario, Canada)

Program Active: 11 years

What makes your program unique? Our program has an extensive clinical component. We have our own dedicated training facility that allows us to provide patients to the participating dentists. The participants perform all aspects of treatment, diagnostics, treatment planning, surgical placement of the implants and restoration of the implants.



#### Things our attendees have said:

"Although I had been restoring implants for 15 years, I had not placed a single implant in my own office prior to my TI-Max Ontario course. At course conclusion, I was fully prepared for the AAID written exam for Associate Fellowship and have placed more than 50 implants in my office in the first nine months following the completion of the course."

"This course is a must for every GP who is inspired to perform the best implant dentistry. I have taken many implant courses, and this one was by far, the best."

#### **Rutgers University of Dental Medicine**

Program Active: Nine years

What makes your program unique? Participants are able to place implants on their own patients and those from other states are able to treat patients under supervision as part of the Continuing Dental Education program at the University. Our participants like the diversity that our program faculty provides as well as the ability to treat patients.

#### Las Vegas MaxiCourse®

Program Active: Eight years

What makes your program unique? The Las Vegas Maxicourse® is directed by Drs. John Minichetti and Shankar lyer. They ensure that participants receive a thorough understanding of diagnostic and treatment modalities necessary to properly treat patients with dental implants. With many years of experience, they understand how important it is to not only teach how to place implants, but also how to avoid and deal with complications that may arise. Dr. Minichetti and Dr. Iyer are known to establish continuous mentoring relationships with many of the students during and after the program. Consisting of eight modules of lecture, hands-on participation and in combination with online education, this program delivers outstanding education at a great location.



#### Things our attendees have said:

"It's a no brainer to choose the MAXI course as an advanced and comprehensive program to augment the knowledge and skills of implant dentistry and beyond. Thank Drs. Minichetti, Iyer and other faculty members of this course for their enthusiasm in teaching."

— Dr. Lei Fu

"Fantastic implant course!! I highly recommend this course if you're looking for comprehensive dental implant information that is taught by great instructors. I had the opportunity to do advanced procedures such as sinus lifts, ridge split, and grafting along with placing about 20 implants under the instructors' supervision. Dental implant education doesn't get any better than this."

— Dr. Tim Bacsa

# New York AAID MaxiCourse® in Implant Dentistry

Program Active: One year

What makes your program unique? Dr. John Minichetti and Dr. Joseph D'Amore, teach participants to have a thorough understanding of diagnostic and treatment modalities necessary to properly treat patients with dental implants. Conveniently located at St. Barnabas Hospital in New York City, the course consists of eight modules, which include hands-on bone grafting, prosthetic implant treatment, implant placement on models, implant placement and bone grafting on cadavers, surgical implant placement on simulation mannequins, and suturing on pig jaws. The nearby Dental Implant Learning Center provides doctors the opportunity to place implants on live patients.

#### Things our attendees have said:

"I'm continued to be blown away with the quality of speakers and have no reservations about taking this course. It is well worth the time and money. The cadaver lab was amazing. To have the opportunity to simulate as much of a real-life experience was invaluable.

- Dr. Nathan Martzke

"It's interesting to hear the various approaches to implant dentistry. The speakers have been very engaging and it is a fun learning environment."

— Dr. Maggie Silvasi 🤍

#### Egypt MaxiCourse®

Program Began: 1 year ago

What makes your program unique? This program focuses on participation with the placement of 10 implants and restoration. We had attendees from Egypt, India, Sudan, Yemen, Iraq, Saudi Arabia, Sweden, England, US, Syria, Jordan, Qatar and had 31 graduates.

#### Things our attendees have said:

"The best implant training program in the Middle East."

#### TexMAX Dental Implant Education MaxiCourse®

Program Active: Two years

What makes your program unique? Our course offers seven days of live surgery with the student's own patients because nothing fuels treatment planning and case presentations like doing the surgery! Our attendees are thrilled with how much knowledge they receive during the course. Whether placing implants for a while or new to the process, they ALL are amazed by how much they take away from our program.



#### Things our attendees have said:

"An absolutely incredible comprehensive implant training continuum. I considered several other programs and this one blows all others out of the water for completeness. Occlusion, soft tissue management, function, esthetics, bone grafting, implant planning, CBCT, and plenty of surgical hands-on training make this nine-month course worth the investment!"

— Dr. Jonathan James

"Let Dr. Jay Elliott and his team of world-renowned doctors hit you with some knowledge about implant dentistry! Best CE course and speakers I have come across. The course keeps you engaged for hours with both didactic and hands on learning. Bring your brain, note taking material and loupes. Leave the rest to the best!"

— Dr. Damjan Jutric 🤍

# Washington D.C. (Mid-Atlantic) AAID Maxicourse®

Program active: One month

What makes your program unique? Years ago, a program existed in Washington D.C. at Howard University. Last month, the Washington D.C. (Mid-Atlantic) Maxicourse® has been re-established at Howard University. This program, unlike before, contains a clinical/surgical component. It not only will be educational/didactic, but also provide a surgical/clinical component, offering a more practical learning journey. Participants will have the opportunity to perform live surgeries on their patients under direct supervision. In addition, the program includes enriched hands-on laboratory procedures and an entire module with a focus on implant dentistry in the digital world.

The redesigned program uses an online platform called Dental Campus, which is an innovative educational effort to provide well-structured supplemental education in implant dentistry utilizing modern web technology. The mission of the DC Maxicourse® is to provide each participant the opportunity to incorporate their enriching experience into their practice in a predictable, practical and profitable manner.



#### Things our attendees have said:

"Wow! I've learned so much in this little of time! It makes me anticipate our next session!"

"Dr. Dunson is very knowledgeable and friendly. He is an excellent lecturer and really cares about our progress and success."

#### Chicago-Midwest MaxiCourse®

Program Active: One month

What makes your program unique? Each session begins with a comprehensive treatment planning session in which participating doctors bring cases to discuss. They are encouraged to bring cases at a variety of difficulty levels because "knowing what not to do is just as important as knowing what you can do," according to the directors. There is a hands-on component at every session, beginning with drilling and placing implants on models. Other sessions have included gingival grafting and particulate grafting on pig jaws, advanced grafting with blocks and sinus augmentation on cadavers, and full arch immediate loading ("All-on-X").

We have both directors at every session to present different approaches to the clinical cases, demonstrating the wide scope of treatment options in implant dentistry. "There are many ways to get to the top of the mountain!"

We make a commitment to have hands-on training at every session to enhance the didactic education and provide four hours of each session dedicated to the development of comprehensive implant treatment planning. We are amazed and proud to witness the evolution of a dentist to a dental implantologist!



#### Oregon-AAID Implant Maxicourse®

Program Active: 11 years

What makes your program unique? We meet for three days a month on Thursday, Friday and Saturday for 10 months from September to June. Our director, Dr. Shane Samy bases his teaching on a multiple philosophical approach to cover all aspects of implant dentistry. The first three-day session every September is held at Western Oregon Health Sciences University Medical School in Lebanon, Oregon.

## **LEGALBITE**



By Frank Recker, DDS, JD

## One Surface Audits

Editor's Note: While this article does not directly discuss implants, it is important to note that insurance companies may challenge treatment plans and can demand a refund. Documentation is necessary in order to help justify your action. Any notes done at the time of diagnosis or treatment could be your primary means of defense.

**QUESTION:** I recently underwent an insurance audit after receiving a letter demanding that I refund almost \$100,000 for one surface restorations for which I billed and received payment. The letter also stated that the patient's dental consultant had concluded that I could not demonstrate the restorations were actually placed, nor could I establish "medical necessity." How can I fight this?

To protect yourself from such audits, I would recommend taking a color intraoral pre-op photo of the teeth and a postop photo of the one surface restorations.

**ANSWER:** An apparently emerging trend with third-party payers is to challenge payments for one surface restorations. As dentists understand, many one surface lesions and restorations cannot be seen on radiographs. The restorative needs are primarily based upon patient age, dental history, caries susceptibility, clinical appearance, stains in deep pits and fissures, and potentially other diagnostic aids such as tactile feel with an explorer, cavity detection dyes, and electronic caries detection devices.

To protect yourself from such audits, I would recommend taking a color intraoral pre-op photo of the teeth and a post-op photo of the one surface restorations. While such "audit defense" protocols should not be necessary, doing so quickly could eliminate any challenges. Also, write in the patient records if you probed with an explorer or used CDD. Record any objective findings, such as from a DIAGNOdent, in the chart. These actions do not require a great amount of time but will successfully negate any third-party audit regarding medical necessity or restorative placement of the one surface restorations.



# Anybody Can Sell Parts... **Only PREAT Provides Solutions**

#### REMOVABLE SOLUTIONS











Locator

Clix Ball Implant Abutment

**O-Ring Implant Abutment** 

**Shiner Magnet** 

#### PRISM PRINTED BAR SOLUTIONS









Selective Laser Melting with the Accuracy of 5-Axis CNC Milling

#### FIXED SOLUTIONS













F-Tx

Multi-Unit Abutment

Ti Base

**Esthetic Abutment** 

Verification Cylinder

**UCLA Abutment** 



#### FEATURED PRODUCTS

Cuff Height and Angulation Tool Set

MUST HAVE TOOL FOR IMPLANT PROFESSIONALS! measures angulation

We have the expertise to help you on your first Locator prosthesis or your most challenging Fixed Detachable restoration. Count on PREAT parts and expertise.

Contact PREAT at 1-800-232-7732 • www.PREAT.com

# **BUSINESSBITE**



By Roger P. Levin, DDS

# Don't Struggle With Implant Case Acceptance

ental implants are now a common treatment and should be the first choice for edentulous patients seeking the finest level of care and quality of life. However, there are still patients who aren't choosing implants for treatment. This presents a great opportunity for your practice. Winning over patients like these can provide a big boost to your implant production. No doubt your clinical skills are up to the challenge, but how is your case presentation? If you're

positive, straightforward and informative and you'll see big results.

#### Be upfront

Dental patients now view dentistry the way they view almost any other product or service. Gone are the days when treatment choices were fewer, costs were significantly lower, and patients automatically accepted treatment. While we now have the technology to provide amazing implant treatment, costs can be prohibitive, which can cause a good number of patients to delay treatment or do without it. In addition, dentists often face cynicism from patients who have the internet at their fingertips and feel that doctors aren't always informing them about all of their options for treatment and financing. Millennials, for example, simply do not like being sold to and have a strong preference for being educated, thus allowing them to understand their options and make a decision. Today's patients can tell when they are being given full disclosure in an open and honest manner, versus someone attempting to influence or sell to them.

These days, transparency is key. Always be forthright and straightforward with your patients. They deserve and appreciate full information and disclosure in regard to dental diagnosis and treatment. During consultations, share your best recommendation and list all other options as well. Think of it like

When presenting treatment, relate to patients by being positive, straightforward and informative and you'll see big results.

not meeting your implant production goals it may be time to alter your approach to patient consultations. Try thinking less like a salesperson and more like a trusted advisor. In my experience, patients are turned off by the hard sell, but fully appreciate an authoritative opinion. When presenting treatment, relate to patients by being

this. In football, there was a time when referees reviewed a play through video footage on a private screen and then revealed their final determinations. Today's football fans can view replays on the jumbotron or their screen at home and see exactly what the referees see and they love it because they feel like they are part of the process. When you provide your patients with all the treatment options that they need to make an informed decision, they will feel the same way. Just explain to them that they are in control of the decision and that you'll work together with them to choose the best option.

This straightforward approach should also apply to informing patients about their dental insurance. Most insurance companies do not provide coverage for implants and this should be disclosed upfront. If you wait to talk about insurance, many patients will lose their initial excitement for dental implant treatment over fear that they will not be able to afford it. However, discussing insurance coverage sooner rather than later provides more time to explore financial options, helping many patients to see that they can actually afford treatment even without insurance.

Being open and displaying high integrity with patients goes a long way towards trust and case acceptance. Patients want your best expert recommendations and the opportunity to think them through, ask questions, and offer objections in a calm, relaxed manner.

#### **Get Personal**

Remember, your patients are much more than a set of teeth or implants. They're real people that are worth getting to know on a personal level. During appointments, take time to learn more about your patients' interests and concerns. Ask about their jobs, hobbies and family and share more about your life outside of the practice. Patients who can relate to their doctors are more likely to believe that they have a high level of concern, compassion and

caring. This goes a long way toward encouraging patients to accept a comprehensive and relatively expensive treatment, such as dental implants.

#### Be positive and relaxed

When talking to patients, be friendly and upbeat. An enthusiastic doctor using positive language will be far more successful than a doctor who simply informs patients about what they need. It is also essential to be completely clear and relaxed. A rushed doctor comes across as anxious and sends signals to the patient that something is not quite right. In my opinion, one of the principal reasons for low case acceptance relates to not having time to talk to each patient in a comfortable, open and caring manner. Go over the information at least twice, sit back, and ask the patient if they have any questions, and finally provide answers calmly and clearly.

#### Create a trusting environment

Being able to deliver a superior case presentation doesn't happen overnight. Even the most experienced dentists must learn and practice effective case presentation strategies if they are committed to taking the next step toward greater profitability. But remember, patients today have their antenna up. They are looking for dentists who have high integrity and explain treatment thoroughly so that they can be well-informed and make good decisions. This requires clear explanations, time for answering questions and a willingness to have follow-up consultations. Follow this formula to help increase your implant production.

Roger P. Levin, DDS, Executive Founder, Dental Business Study Clubs — Dentistry's only All-Business Study Clubs, the next generation of dental business education. For more information, call 833.DBSCLUBS or visit www.dbsclubs.com.

# **CLINICALBITE**



By James Rutkowski, DMD, PhD, FAAID, DABOI/ID

# A Brief Review and Update of MRONJ

Bisphosphonates and monoclonal antibodies (anti-resorptive drugs) are used in the treatment or prevention of osteopenia/osteoporosis and metastatic bone lesions. These drugs have also been implicated in the development of osteonecrosis of the jaw and interference with dental implant osseointegration or implant failure. When the osteonecrosis is caused by the administration of these drugs it is referred to as Medication-Related OsteoNecrosis of the Jaw (MRONJ)<sup>i</sup>.

This article provides a brief overview of what is currently known regarding the use of oral and injectable forms of these drugs.

In the past bisphosphonates were the primary non-hormonal treatment for osteopenia and osteoporosis. An early anti-resorptive, Alendronate (Fosamax™), was available only in an oral dosage form. It was to be taken at a dose of 10 mg each day. However, due to GI irritation, administration was

changed to a once a week or once a month in an oral dosage form for another bisphosphonate (ibandronate -Boniva<sup>™</sup>). Manufacturer's instructions specified to patients that alendronate was to be taken early in the morning, at a minimum of 30 minutes before consuming food, and to wait an additional 30 minutes before eating or drinking anything other than water. Additionally, patients needed to take supplemental calcium and vitamin D to achieve the intended effect." If bisphosphonates were taken with food present in the stomach, very little, if any, of the drug was absorbed. With little or no absorption, the blood level achieved would be minimal and negligible antiresorptive effect on the bone would be achieved.

Due to the poor oral absorption of these drugs, manufacturers developed intravenous (IV) or intramuscular (IM) dosage forms that circumvented the poor oral absorption issue. However, the injectable dosage forms have resulted in new questions for the implant dentist. This article provides a brief overview of what is currently known regarding the use of oral and injectable forms of these drugs.

Antiresorptive drugs interfere with the osteoclast resorption of the bone mineral matrix and thus diminish bone turnover. This is normally a desirable situation for the "universal bone" found in the skeleton and in doing so, limits the progression of osteopenia or osteoporosis. When patients are young, bone turnover (remodeling) is positive for total bone formation and these antiresorptive drugs are not necessary. But as patients age, the normal bone remodeling process results in negative bone remodeling and the development of osteopenia or osteoporosis. When osseointegration of a dental implant is desired, a net positive localized bone turnover is necessary. Osseointegration normally involves the osteoclast induced break down of the proximal bone mineral matrix and thus the subsequent release of Bone Morphogenetic Proteins (BMPs) that stimulate osteoblasts to deposit new bone mineral matrix (aka bone remodeling). The antiresorptive drugs interfere with osteoclasts ability to break down the bone and thus bone turnover is diminished.

≤

For bisphosphonates, the onset or frequency of MRONJ is related to the route of administration and duration of therapy. When a bisphosphonate is first administered, it binds to the calcium in areas of active bone turnover. resulting in a low in-bone concentration. When the bisphosphonate bone concentration is low (10<sup>≤5</sup> to 10<sup>≤11</sup>M) it will interfere with osteoclasts activity; and at even lower initial concentration that will stimulate osteoblasts to deposit bone mineral matrix and thus improve osseointegration. However, if the patient takes the bisphosphonate for a considerable time period, the localized bone concentration will become greater (10≤4M). At this higher concentration, bone turnover is diminished and osteoblast activity is not stimulated. This may lead to failed osseointegration and/or osteonecrosis. III MRONJ is typically not a problem with oral dosage forms until the patient has taken the drug for more than 2.5 to 5.0 years (dose dependent). MRONJ occurrence is also dependent upon the patient being compliant in taking the drug each week (or month), on an empty stomach, and with the proper water consumption.

The pathophysiology for the development of MRONJ induced by bisphosphonates or monoclonal antibodies is not fully elucidated, however it is well accepted as being multifactorial and includes the following:

- 1. Inhibition of osteoclast induced bone resorption
- 2. Inhibition of bone remodeling cycles
- 3. Systemic or local inflammation
- 4. Localized infection
- 5. Inhibition of angiogenesis
- 6. Localized soft tissue toxicity
- 7. Localized trauma such as a tooth extraction, and
- 8. Immune dysfunction.

The prescription frequency for oral bisphosphonates in patients > age 55, is estimated to be 7 prescriptions for every 100 US outpatients being treated for osteopenia/osteoporosis. Worldwide, the reported frequency of MRONJ occurrence is reported to be 1 in 10,000 for patients being

treated for osteoporosis and 1 in 10 for those being treated for multiple myeloma. MRONJ occurrence with antiresorptive drugs is dependent upon: (i) dose, (ii) route of administration, (iii) confounding factors, and (iv) presence of an inciting event. Mavrokokki et al. found the occurrence of bisphosphonate induced MRONJ for patients in the United States being treated primarily with oral alendronate to be 1 in 2,260 (0.04%). If these patients had an extraction(s) performed while taking alendronate, the frequency was 1 in 296 (0.34%). The reported total consumed dose of oral alendronate at the time of occurrence for MRONJ was 9,060 mg (+/-7,269 mg). At a typical 70 mg per week dosage, the average consumption-time for onset of MRONJ with an extraction event was 2.48 years, with a range of 0.049 years to 4.49 years. For the treatment of Paget's disease, the dose of alendronate is 40 mg daily for 6 months. With this higher dose and frequency of administration, the occurrence of MRONJ in the US is 1 in 56 (1.8%). When these patients had an extraction(s) performed, the incidence for developing MRONJ was 1 in 7.4 (13.5%). For patients receiving intravenous bisphosphonates (zoledronate or pamidronate) for bone malignancies in the US, the MRONJ occurrence was 1 in 87 (1.15%). However, when an extraction(s) was performed the frequency of MRONJ was 1 in 11 (9.1%). Median time to MRONJ onset was 1 year for IV zoledronate, 2 years for IV pamidronate, and 2 years oral alendronate.

The differences in MRONJ occurrence rates is due in part to the 10 to 100 times greater potency of the IV bisphosphonates than the oral forms and the poor oral absorption of alendronate in comparison to the 100% blood level achieved with the more potent IV forms of the drug. The incidence of developing MRONJ in association with oral bisphosphonates increases when the duration of therapy exceeds 4 years. Comorbidities that will diminish this time period include: (i) dental-alveolar surgery, (ii) chronic use of glucocorticosteroids and/or (iii) other drugs that interfere with angiogenesis. It is not been confirmed if cigarette smoking is comorbid.

Goss *et al.* reported 7 cases over 16,000 patients of oral bisphosphonate-associated implant failures. Three cases involved failed osseointegration and four cases involved losing a previously successful implant after being placed on oral bisphosphonates post implant placement. This data included 5 women and 2 men with a mean age of 65.7 years. The authors estimated that 5% of the examined population would have been taking oral bisphosphonates at the time of implant placement or would have begun bisphosphonate therapy after implant placement; this would result in an assumed-calculated implant failure rate of 0.89% (1 in 114).<sup>vi</sup>

see Clinical Bite p. 32

#### Clinical Bite

continued from p.31

Monoclonal antibody medications such as denosumab (Prolia<sup>™</sup>) are now used for the same indications as bisphosphonates. The difference in denosumab-related osteonecrosis (0-2%) and bisphosphonate-related necrosis (0-1.4%) is not statistically significant.<sup>vii</sup>

The complete dental management strategy for patients receiving either bisphosphonates or monoclonal antibodies is quite complex. Implant practitioners should carefully review the American Association of Oral and Maxillofacial Surgeons Position Paper on Medication-Related Osteonecrosis of the Jaw – 2014 Update carefully. The Ruggiero et al. paper provides great detail in how specific cases should be managed to prevent MRONJ occurrence.

A brief summary of the strategies for patients receiving antiresorptive therapy for the treatment/prevention of osteopenia/osteoporosis includes the following:

- Physicians should encourage patients to seek the appropriate dental consultation prior to initiating antiresorptive therapy;
- 2. Patients receiving these medications must practice excellent daily oral hygiene, including:
  - a. Flossing
  - b. Water flossing, and
  - c. Use of electric toothbrush for 2 minutes at least once a day);
- 3. Take part in a thorough dental examination with professional prophylaxis every 3 to 6 months;
- 4. All surgical treatments should be initiated prior to beginning antiresorptive therapy;
- 5. Oral health must be kept in an optimal state for the duration of antiresorptive therapy;
- For patients who have taken these oral medications for less than 4 years with no clinical risk factors, it may not be necessary to alter or delay oral surgical procedures;
- 7. For patients who have taken an oral BP for less than 4 years and have concurrently taken glucocorticosteroids or other antiangiogenic medications, the physician should be asked to consider discontinuation of the oral BP or monoclonal antibody for at least 2 3 months (drug-holiday) prior to the intended oral surgery. This

- drug-holiday is considered acceptable, provided systemic health conditions will not be significantly compromised. To ensure osseous and soft tissue healing, the antiresorptive therapy should not be resumed for approximately 3-months; and
- 8. For patients who have taken oral antiresorptive medications for more than 4 years (with or without comorbidities), the prescribing physician should be contacted to request a drug-holiday for at least 2 to 3 months prior to oral surgery. This drug-holiday is considered acceptable, provided systemic health conditions will not be significantly compromised. The antiresorptive therapy should not be resumed until osseous and soft tissue healing is complete (approximately 3 months post-surgery).

A brief summary of the strategies for patients receiving IV antiresorptive therapy for cancer therapy includes the following:

- Physicians should require patients to seek the appropriate dental consultation prior to initiating antiresorptive therapy;
- 2. Patients receiving these medications must practice superb daily oral hygiene:
  - a. Flossing,
  - b. Water flossing and,
  - Use of electric toothbrush for 2 minutes at least once a day;
- 3. Take part in a thorough dental examination with professional prophylaxis every 3 to 6 months;
- 4. If systemic conditions permit, the start of antiresorptive therapy is ideally postponed until dental health is attained:
  - a. Non-restorable teeth are extracted prior to antiresorptive therapy,
  - Antiresorptive therapy can be initiated once extraction site(s) is covered with healed soft tissue (normally 14 to 21 days) or osseous healing has begun;
- 5. Oral health must be kept in an optimal state for the duration of antiresorptive therapy; and
- Soft tissue areas covered with partial or complete dentures should be examined and monitored routinely for areas of trauma.

Forteo™ (teriparatide), a synthetic compound, is the first 34 amino acids of human parathyroid hormone (PTH).

Teriparatide is administered once daily by injection and stimulates osteoblasts to produce new bone mineral matrix. It is not subject to MRONJ, because it is not interfering with the normal bone turnover process and has not exhibited the toxicity to bone or epithelial cells as found with antiresorptive medications (bisphosphonates and monoclonal antibodies).

With there being a large dosage range, variability in compliance, and varying durations of administration in the onset of MRONJ with these mediations, the clinician may consider adjusting the above mentioned 4-year time periods for a drug-holiday to a more conservative 2.5-year time period. This suggestion is based upon the known toxicity to human endothelial cells. Toxicity is calculated to occur at 2.5 years when alendronate 70 mg a week is taken properly. Lower doses such as 35 mg per week would take approximately 5 years to reach cellular toxicity. Therefore, 2.5 years may be somewhat cautious, it may actually be a more appropriate time point for consideration of the drug-holiday. It should be noted, that there is currently no proof that a bisphosphonate or monoclonal antibody drug holiday modifies the risk of MRONJ following an oral surgical procedure.

Patients who have a history of antiresorptive therapy should be provided informed consent outlining the possible complications that may occur prior to initiating an oral surgical procedure. This Clinical Bite update is not intended to be comprehensive, but rather to highlight some of the more common concerns and steps that can be taken to prevent the occurrence of MRONJ. It is for informational purposes only and not meant to set the standard of care by which clinicians are required to practice. Also, this format does not permit greater detail and readers are encouraged to reference the American Association of Oral and Maxillofacial Surgeons position paper on medication-related osteonecrosis of the jaw-2014 update. J Oral Maxillofac Surg. 2014 Oct;72(10):1938-56. Erratum in: J Oral Maxillofac Surg. 2015 Sep;73(9):1879. J Oral Maxillofac Surg. 2015 Jul;73(7):1440.

James Rutkowski's focus is implant dentistry. He earned his Bachelors of Pharmacy from the Duquesne University School of Pharmacy, his Doctor of Dental Medicine from the University of Pittsburgh School of Dentistry, and his PhD degree in Pharmacology/Toxicology from Duquesne University.

#### References

- i. Ruggiero SL, Dodson TB, Fantasia J, Goodday R, Aghaloo T, Mehrotra B, O'Ryan F; American Association of Oral and Maxillofacial Surgeons. American Association of Oral and Maxillofacial Surgeons position paper on medication-related osteonecrosis of the jaw— 2014 update. *J Oral Maxillofac Surg.* 2014 Oct;72(10):1938-56. Erratum in: *J Oral Maxillofac Surg.* 2015 Sep;73(9):1879. *J Oral Maxillofac Surg.* 2015 Jul;73(7):1440.
- ii. http://osteoporosis.emedtv.com/fosamax/ fosamax-dosage-p2.html
- iii. Im GI, Qureshi SA, Kenney J, Rubash HE, Shanbhag AS. Osteoblast proliferation and maturation by bisphosphonates. *Biomaterials*. 2004 Aug;25(18):4105-15. PubMed PMID: 15046901
- iv. United States Food and Drug Administration: Background document for meeting of advisory committee for reproductive health drugs and drug safety and risk management advisory committee. September 9, 2011. Available at: http://www.fda.gov/downloads/AdvisoryCommittees/CommitteesMeetingMaterials/2011drugs/DrugSafetyandRiskManagementAdvisoryCommittee/ucm 270958.pdf
- Mavrokokki T, Cheng A, Stein B, Goss A. Nature and frequency of bisphosphonate-associated osteonecrosis of the jaws in Australia. *J Oral Maxillofac Surg.* 2007 Mar;65(3):415-23.
- vi. Goss A, Bartold M, Sambrook P, Hawker P. The nature and frequency of bisphosphonate-associated osteonecrosis of the jaws in dental implant patients: a South Australian case series. *J Oral Maxillofac Surg*. 2010 Feb;68(2):337-43. doi: 10.1016/j.joms.2009.09.037.
- vii. Yoshimura H, Ohba S, Yoshida H, Saito K, Inui K, Yasui R, Ichikawa D, Aiki M, Kobayashi J, Matsuda S, Imamura Y, Sano K. Denosumab-related osteonecrosis of the jaw in a patient with bone metastases of prostate cancer: A case report and literature review. *Oncol Lett.* 2017 Jul;14(1):127-136.

## **JOISAMPLER**



Editor's Note: Because of busy schedules, you may not have time to read the dozen or so articles in each issue of the Journal of Oral Implantology. In this section of AAID News, we selected a few articles that have broad applicability to the daily practice and provide a brief summary of key points so you can decide if you wish to read the complete article. The following articles are from Volume 44, Issue 2 (April 2017).

#### **CASE REPORT**

## Evaluation of the Anastomosis Canal in the Lateral Maxillary Sinus Wall using CBCT: A Clinical Study

Since Dr. Hilt Tatum first developed the sinus augmentation procedure in 1976, the posterior maxilla has been a more favorable option for implant placement. The usual site where bleeding can be a problem during the procedure is in the lateral wall. Two branches of the Maxillary Artery, namely the Posterior Superior Alveolar Artery and the Infraorbital Artery, anastamose in that area. The anastomosis could be identified in about 87% of the cases.

The authors suggest that thicker lateral walls correlate with the diameter of the artery and a greater risk of bleeding. About half of the arterial canals were more than 9mm from the sinus floor but the smallest distance was only 1.5mm above the floor of the sinus.



Since these issues are important in lateral wall window preparations, clinicians may want to peruse the various correlations that are discussed.

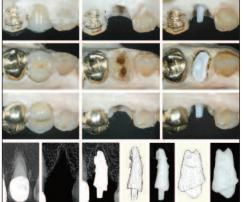
#### **CLINICAL**

#### Anatomic Customization of Root Analog Dental Implants with CBCT and CAD/CAM Fabrication

The authors from the Medical University of South Carolina report on a system that creates zirconia implants which are custom made for individual patient applications. The implant design is related to the adjacent anatomy, a restorable path of draw, and the bone density for implant and retentive design. The protocol not only included implant design, but also prosthetic emergence and connection.

The authors suggest that this provides proof of concept that retentive

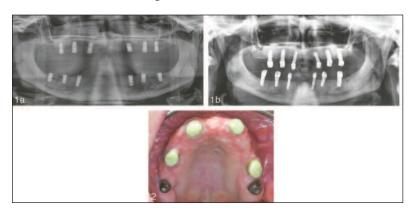




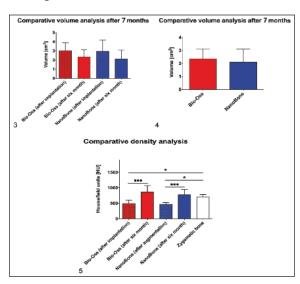
root-analog implants can be produced from CBCT data and can enhance fit, retention, safety, esthetics and restorability compared to existing protocols. This can be used for immediate implant creation and placement at the time of the extraction. This could be a profession-changing development.

RESEARCH

Do Clinical and Radiological Assessments Contribute to the Understanding of Biomaterials?



This involved a 3-year clinical and radiological investigation of implants placed seven months after sinus augmentation with two different bone substitute materials. The effort was intended to determine the histologic observation of cellular reactions by the analyses of the implants and the volumetric changes in the augmented bone materials. In 14 patients, a sinus augmentation was done in a splitmouth trial with synthetic material Nanobone on one side and xenogeneic Bio-Oss on the other.



Volume and density changes to the augmented biomaterials were investigated by analysis of computed tomography taken immediately and after seven months. No significant differences concerning volume and bone density were observed. Interestingly, histological results showed distinct differences in cellular reactions and vascularity.

#### **CLINICAL**

#### Screw Access Mark for Cemented Implant Crowns: A Universal Technique to Simplify Retrievability

Many crowns are placed over implant abutments using cement. If problems arise and access to the underlying implant requires removal of the crown, determining where the access hole should be can be a significant problem.

The authors of this paper suggest a technique of using a strong contrasting color stain on the surface of the crown, thus easing future retrieval.



# IMPLANT DENTISTRY

SEPTEMBER 26-29, 2018
HYATT REGENCY DALLAS | DALLAS, TEXAS

aaid.com/aaid2018 | #AAID2018









#### AAID 67TH ANNUAL CONFERENCE

#### **Continuing Education Opportunity**

Earn up to 20 hours of implant-specific CE over four days.

- Enhance your skills through hands-on workshops
- Identify, treat, and avoid complications
- Picture patient treatment clearer through digital dentistry
- Experience the future of implant dentistry

#### **Bring your Dental Team**

The Dental Implant Team Network will take place September 27-28. It includes more than 20 presentations including practice growth, treatment planning, and the team's role in case presentations. Friday offers specific break-out sessions for each of your office staff.

#### Distinguished Keynote Experience Sanjay Gupta, MD

Chief Medical Correspondent CNN

Wednesday, September 26 5:00 pm – 6:00 pm

Dr. Gupta is an Emmy® award winning chief medical correspondent for CNN. This session is included as a part of your meeting registration.

## REGISTER NOW

ADA C-E-R-P® | Continuing Education Recognition Program



Washington D.C. (Mid-Atlantic) Maxicourse





The D.C. Maxicourse® prepares the participants to take the written portion of the AAID Associate Fellow Examination and provides the 300+ hours necessary to fulfill the CE requirement of the AAID Associate Fellow process.



For more information please visit our website at dcmaxicourse.com or contact our Administrator,

Mrs. Keonka Williams 404-897-1699

DCMAXI@dunsondental.com

Dr. Bernee C. Dunson, Director AAID, Vice President



# Howard University School of Dentistry

Approved PACE Program Provider FAGD/MAGD Credit Approval does not imply acceptance by a state or provincial board of dentistry or AGD endorsement. June 1, 2014 to May 31, 2022.



# Chicago MaxiCourse®

he Chicago-Midwest MaxiCourse® is a new program that just began in January 2018! The creators are Dr. Natalie Wong and Dr. Adam Foleck.

The program's mission is to elevate the proficiency of dental implant surgery and dental implant prosthetics in your practice. The strategic plan that they have set to achieve their mission is three-fold: to develop the mental prowess and the physical tactile, handeye coordination to handle each case; to increase the accuracy and predictability



of both the surgical and the prosthetic phases; and to nurture a commitment to continuing education and excellence.

As such, this program is designed to be as hands-on and clinically applicable as possible. Each session begins with a comprehensive treatment planning session in which participating





doctors bring cases to discuss. They are encouraged to bring cases at all levels of difficulty because "knowing what not to do is just as important as knowing what you can do," according to the directors. There is a hands-on component at every session, beginning with drilling and placing implants on models in Session 1 and later sessions have included gingival grafting and particulate grafting on pig jaws, advanced grafting with blocks and sinus augmentation on cadavers, and full arch immediate loading ("All-on-X").

Digital technology also is introduced right at Session 1 as well as the impact that digital has on the accuracy and predictability in the field of implant dentistry, which is carried throughout each session. Hands-on workshops include digital photography, optical intra-oral scanners for digital impressions, CBCT and planning software, guided surgery and guided prosthetics. For both Dr. Wong and Dr. Foleck, digital technology is integral to their practices, and "maximizing the digital component in every case is key to predictable long-term success."

A commitment to continuing self-evaluation is instilled in the program and challenging the Associate Fellow and Fellow examinations of the AAID, and ultimately the Diplomate Examination of the ABOI is set as a goal for all. The critical eye used for board examination preparation is introduced and encouraged for every case. It is an invaluable quality that keeps the clinician striving for excellence in every case, for achieving the *bona fide* credential, and beyond!

The Chicago-Midwest MaxiCourse® is held at the American Dental Association (ADA) building in Chicago, and their next

program begins in October 2018. Registration is already underway! To register or for any additional information, please visit their website at www.chicagomaxicourse.com or contact Ms. Linda Shouldice (education coordinator) via email at info@chicagomaxicourse.com or phone at 416-566-9855.





#### PARTICIPATE IN AAID'S 67TH ANNUAL CONFERENCE

Submit your ePoster and Table Clinic Submissions before July 1.

The American Academy of Implant Dentistry (AAID) Annual Conference will be held at the Hyatt Regency Dallas from September 26 - 29, 2018 in Dallas, Texas. ePosters and Table Clinics are an important part of the meeting and an excellent experience for dental professionals and students.

AAID is accepting applications for ePosters and Table Clinics until July 1, 2018. Applicants will be notified by July 15, 2018, if their presentation has been accepted. If you have any questions regarding the application process, please contact Jenna at jenna@aaid.com.

#### **ePOSTERS**

ePosters will be on display from Thursday, September 27 through Saturday, September 29 outside the Main Podium (Landmark Circle). A panel of judges will evaluate each ePoster. No verbal presentation is required. Winners will be announced at the Main Podium on Saturday, September 29. The prizes are as follows:

First place – \$750

Second place – \$500

Third place – 2018 Main Podium

Recordings Package (\$349 value)

#### **UPCOMING KEY AAID DATES**

**JUNE 2018** 

3-9 DECODING DIGITAL DENTISTRY

Washington, D.C.

#### SEPTEMBER 2018

26-29 67<sup>TH</sup> ANNUAL IMPLANT DENTISTRY EDUCATION CONFERENCE

Hyatt Regency Dallas, Dallas, TX

Check the AAID online calendar using this QR Code for a complete listing of all key AAID dates.



#### **TABLE CLINICS**

The meeting will offer 10 Table Clinic presentations on Friday, September 28 during the afternoon break from 3:30 pm-4:30 pm outside exhibit hall (Marsalis AB). Winners will be announced at the Main Podium on Saturday, September 29. The prizes are as follows:

First place – \$750 Second place – \$500 Third place – 2018 Main Podium Recordings Package (\$349 value)

A Table Clinic consists of a fiveminute presentation, supported by information on the presenter's laptop computer. Presentations will be limited to five minutes to ensure that every presentation is heard by the judges.

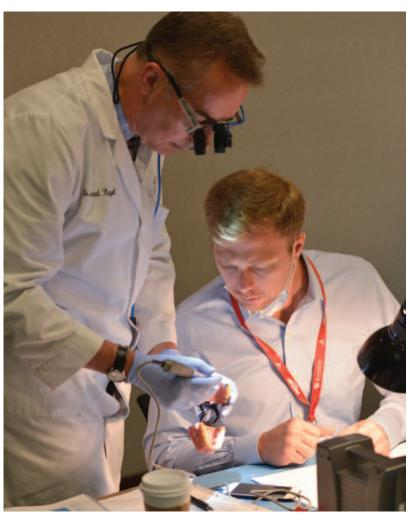
AAID will provide a small, highboy table on which the presenter may place a laptop. Table Clinic presenters must bring their own laptops. Due to the danger of audience members tripping on unsecured power cords, an electrical hookup will not be provided. Presenters must plan to use laptop battery power. Presenters MUST limit materials to those that will fit (along with a computer) on the 30-inch high boy.

#### **OBITUARIES**

Thomas A.
Rainbolt
Lawrence, KS
Dental Program:
Creighton
University, 1991

Hans L.
Grafelmann
Life Member
Bremen, Germany
Honored Fellow:
1995

# COLLABORATE WITH THE BEST IN **GENERAL DENTISTRY**



#### **Education Highlights:**

- The 360 Experience for dentists and teams presented by Dentsply Sirona Academy
- Cadaver courses hosted at Louisiana State University School of Dentistry
- Two-day anesthesia/sedation program
- One-hour lectures
- Botox course with cadaver review
- Blended Learning sessions
- Collaborative leadership workshop

#### **REGISTER TODAY FOR AGD2018** agd2018.org



Academy of General Dentistry
Nationally Approved PACE Program Provider
for FAGD/MAGD credit.
Approval does not imply acceptance by any
regulatory authority or AGD endorsement.
6/17/2018 to 5/31/2024
Provider ID# 216217

#### **EDUCATION** TAILORED TO YOUR NEEDS



#### **NETWORKING XCLUSIVE TO YOU**



#### **EXHIBITS** YOUR PRACTICE



# NOMINATIONS SOUGHT FOR HONORED FELLOWS

The Honored Fellows Committee is seeking nominations of members to be denoted as AAID Honored Fellows in 2018. Members may self-nominate, nominate another member, or be nominated by their peers. To be eligible, members must have been voting members (Associate Fellow, Academic Associate Fellow, or Fellow) in good standing for at least eight years. Nominees should have distinguished themselves through support of AAID, including committee, district leadership, and other activities. In addition, they should have distinguished themselves and colleagues through professional, clinical, research or academic endeavors. They should have achieved noteworthy accomplishments within the field of implant dentistry. A list of eligible members and a nomination form is available at aaid.com. Nominations are due July 1, 2018.

#### AAID VISITS ASDA

The AAID recently participated in the American Student Dental Association's (ASDA) Annual Session which was held in Anaheim, CA. Over 650 dental students from all 66 U.S. dental schools were in attendance to participate in the three-day program. AAID was in attendance as well and sponsored a booth at the Dental Expo. This exposure allowed AAID to reach out to the future dentists, helping to answer questions and encourage them to join the organization. With the



valuable knowledge they will gain through the membership, in addition to meeting colleagues and beneficial contacts from around the world.

AAID sponsored a prize during the Dental Expo for one lucky dental student. He received a six-month subscription to Dental Campus to help in him with his education. Through these ASDA events, the AAID is able to work directly with the ASDA School Leaders to set up Bite of Educations (Lunch and Learns) at various dental schools and continue to influence future generations.

Are you a student or educator interested in setting up a bite of education at you school? Contact Nicole Basso at membership@aaid.com.

#### ASSOCIATE FELLOW EXAMINATION SCHEDULE For a full schedule and applications, visit aaid.com/credentialing.

Examination Date	Location	Application Deadline	Exam Type
Sunday, June 24	Las Vegas, NV	May 25, 2018	Part 1 (Print)
Sunday, July 15	Fort Lauderdale, FL	June 15, 2018	Part 1 (Print)
Sunday, August 5	Chicago, IL	July 06, 2018	Part 1 (Print)
Saturday, October 20	Houston, TX	September 20, 2018	Part 1 (Print)
Sunday, November 4	Waterloo, ON Canada	October 04, 2018	Part 1 (Print)
Saturday, November 10	Augusta, GA	October 10, 2018	Part 1 (Print)
December 3 - 7	Pearson Vue Testing Centers	August 24, 2018	Part 1 (Computer-Based)
Thursday, December 6	Loma Linda, CA	November 6, 2018	Part 1 (Print)
Sunday, December 9	Washington, DC	November 9, 2018	Part 1 (Print)
March 4 - 9, 2019	Pearson Vue Testing Centers	November 22, 2018	Part 1 (Computer-Based)
April 12, 2019**	Dubai, UAE	December 1, 2018	Part 2 (Web Conference/case)
April 11 – 14, 2019	Chicago, Illinois	February 1, 2019	Part 2 (Oral/case)
August 12 – 17, 2019	Pearson Vue Testing Centers	May 3, 2019	Part 1 (Computer-Based)
December 2 – 14, 2019	Pearson Vue Testing Centers	August 23, 2019	Part 1 (Computer-Based)
** The dates are tentative.	•	•	

#### GERSHKOFF/GOLDBERG MEMORIAL

If you know an AAID member who exemplifies qualities of cofounders and past presidents Aaron Gershkoff and Norman Goldberg, please contact an AAID past president by May 14, 2018, to suggest his or her consideration as a nominee for the award. Winners of the award have demonstrated one or more of the following attributes:

- · Documented, outstanding service to AAID
- An outstanding and recognized contribution to the field of implant dentistry
- National and/or international recognition as an outstanding implantologist
- · Distinction in the field or allied sciences
- High degree of professionalism

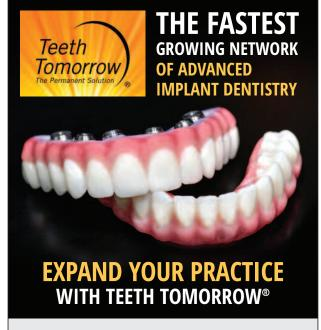
#### SET UP A BITE OF EDUCATION AT YOUR SCHOOL!

What is a Bite of Education? In 2004 the AAID created the Bite of Education (Lunch and Learn) program to reach potential new members, bring awareness of the implant field and introduce students to the Academy who are currently enrolled in a dental program. AAID will work with the contact at the school to coordinate a Credentialed member of AAID to present to a group of students.

Interested in setting up a Bite of Education for your students? Or are you a current student and interested in AAID coming to present for you and your fellow students? Anyone interested in setting up a Bite of Education, please reach out to the Membership Department at membership@aaid.com. Or are you a Credentialed member of AAID interested in presenting? Reach us at membership@aaid.com to be placed on a list for the next chance to present in an area near you.

#### ISAIH LEW MEMORIAL RESEARCH AWARD

The Isaih Lew Memorial Research Award is presented by the AAID Foundation to an individual who has contributed significantly to research in implant dentistry. This award is given every year to perpetuate Dr. Isaih Lew's spirit and enthusiasm for implant dentistry. Send your nominations and the CV for the nominee to William Rohe at william@aaid.com by July 15, 2018.



# OVER 50 MILLION AMERICANS WILL BE CANDIDATES FOR THE TEETH TOMORROW® PROCEDURE BY 2020.

Don't miss this exceptional opportunity to grow your existing practice by providing our life-changing treatment.

#### TeethTomorrow.com/Join

# BENEFITS OF JOINING THE TEETH TOMORROW® NETWORK

- Provides your practice with an additional revenue opportunity by creating a stand-alone business that attracts patients seeking fullarch restorations
- Conducts comprehensive training for Doctors and Staff to stay current on the best, proven surgical and clinical protocols
- Provides member discounts on Prettau® Zirconia Bridges from Tischler Dental Lab
- Directs prospective patients to your practice through a National Call center
- Protects your investment by limiting franchises to 250 exclusive territories

# GEOGRAPHICALLY PROTECTED TERRITORIES ARE FILLING UP FAST

Visit **TeethTomorrow.com/Join** to see available territories.

Contact the Teeth Tomorrow® Network Support team
at **845-679-1280** to find out more.



#### Visit TischlerDentalLab.com

to find out more about the World Leader in Prettau® Zirconia Full-Arch Bridges

# Decoding Digital Dentistry Preview

The Southern and Northeast Districts will present Decoding Digital Dentistry on June 8-9, at the Mayflower Hotel in Washington, D.C., with a dynamic program that will explore transitions from the traditional office to technology efficiencies, digital diagnostics, and enhanced patient treatments.

This year's presenters will help you realize how to incorporate the newest digital technologies in your practice. Educate yourself on how to stay ahead of the competition and bring innovative solutions to your practice and patients.

You also will learn from your peers who were selected to present 15minute presentations through AAID's Got Talent. Expect to find information on the best digital dental case using intraoral scanners, digital cone beam radiology, CAD/CAM technology, or 3D printers—Even a unique restoration you completed.

Registration is still open, you can go to aaid.com/southern2018.

#### DISCOVER THESE DYNAMIC **PROGRAMS**

Make sure to watchout for the list of presenters from AAID's Got Talent submissions. Friday and Saturday will offer the following programs:

#### Managing the Digital Workflow Keeping it in House

Dr. Dale Spencer

#### All-on-Four

Dr. Natalie Wong

Guided Teeth, Using 2D Simulation to Immediate Bridge Day of Surgery

Mr. Jay Watson

#### **Achieving Predictable Implant Prosthodontics Digitally**

Dr. Edgar Davila

21st Century Technology for the Ramus Frame Surgery: 3D Stereolithic Models

Dr. José Pedroza

# Decoding Digital **Dentistry** Presented by **AAID Southern and Northeast Districts** June 8 - 9, 2018 The Mayflower Hotel | Washington, DC

#### The Digital Trifecta—Better, Faster, Cheaper

Dr. James Gibney

Capitalize on Digital Dentistry Dr. Leo Malin

#### Digital Workflow for the Edentulous **Surgical Guide**

Dr. Justin Moody

## Celebrate Dr. C. Benson Clark

The Southern District will be honoring Dr. C. Benson Clark on Friday, June 8. He graduated from Howard University School of Dentistry and has dedicated his professional career to making sophisticated implant and cosmetic dentistry accessible to his patients, some of whom travel from Europe, Africa, Asia and South America to receive his services. Dr. Clark has earned his Diplomate credentials from the American Board of Oral Implantology/Implant Dentistry.

Dr. Clark has taught or lectured to dentists in 36 states and 12 foreign countries. He is a former assistant professor of Clinical Affairs at Howard University where he formed the 4th dental school implant residency program in the United States. Dr. Clark is an alumnus of the Las Vegas Institute for Advanced Cosmetic and Neuromuscular Dentistry (TMJ Disorders).



# An Entirely New Digital Approach to a Definitive Full-Arch



"The Hybridge XD protocol allows me to complete a full arch case in just two weeks with only four clinical hours. That includes just one appointment post surgery to deliver the final prosthesis. Hybridge provides the support I need to ensure my cases are predictable and I exceed my patient's expectations."

Dr. Adam Kimowitz, Hybridge Certified Provider

Finally, a digital full-arch protocol that is simple and predictable.





New York dentist and AAID Member Michael Tischler gifted Larry "Smiley" Kleiman with the greatest gift he has ever received—a full set of implants. Over the last 40 years, Kleinman hasn't smiled much. He lost his teeth partially because of a calcium deficiency. He went to see Dr. Tischler to find out how he could get his smile back. Dr. Tischler and his partner Dr. Claudia Patch decided that they needed to give back for all of the service Kleiman has provided to the country and the community.



# Phillips Honored


Carol Phillips, DDS, FAAID, DABOI/ID was honored with a Lifetime Achievement Award on April 20 at the Western and Central Districts Meeting, Focus on the Sinus 2.0. Dr. Phillips graduated from Loma Linda University School of Dentistry in 1975. She began placing implants in 1977. She was the second woman to become a Diplomate of the American Board of Oral Implantology and was the first woman to be elected as an AAID trustee.

Dr. Phillips has designed and manufactured a complete root form implant system which is FDA approved and also designs and places custom implants for patients with special needs. She is pictured here with her husband, Les Phillips.



# NOW STREAMING













The Academy aims to foster informal discussions about the world of implant dentistry, mirroring the collaborative spirit of our members in our podcast.

Hosted by Dr. Daniel Domingue and Dr. Justin Moody, the podcast explores topics and issues encompassed in the implant practitioner's world.







Justin Moody, DDS, FAAID, DABOI

Visit aaidpodcast.com to learn more and listen now

# Thank You to AAID Foundation Donors

The AAID Foundation extends its profound appreciation to lifetime donors who have contributed at least \$5,000 to the Foundation. In addition, we are grateful to the 2017 calendar-year

donors for their generous contributions. With the support from these dedicated donors, the Foundation has established itself as one of the largest grant-making organizations in implant dentistry. (The AAID Foundation apologizes in advance to anyone whose name was inadvertently overlooked.)
Corporate donors are in bold.

#### LIFE TIME DONORS

Life Time Major Donors \$100,000 – and more AAID Nobel Biocare

**Life Time Major Donors** \$50,000 - \$99,999

AAID Northeast
District
AAID Southern District
AAID Western District
Implant Direct Sybron
International
Zimmer Dental

**Life Time Major Donors** \$20,000 – \$49,999

AAID Central District
Bicon Dental Implants
BioHorizons Implant
Systems, Inc
Dentium USA
Instradent USA, Inc
Emile Martin
Michael Pikos
Root Laboratory, Inc
James Rutkowski
Straumann USA
Sybron Implant
Solutions (Innova)
Treloar & Heisel
Zest Anchors

Life Time Major Donors \$10,000 - \$19,999

Bioplant, Inc
James Bush
Nicholas Caplanis
Craig Cooper
Dentsply Tulsa Dental
Bernee Dunson
Adam Foleck
Henry Schein, Inc

Maurice Valen Nobuyoki Inada Shankar Iver Leonard Machi Rodney Mayberry John Minichetti William Nordquist Michael Potts Frank Recker **Rocky Mountain Tissue Bank** Randall Rose Salvin Dental **Specialties** Hamilton Sporborg **Tatum Surgical (Sun Coast Dental)** Versah

Life Time Major Donors \$5,000 – \$9,999

Linda Weinfield

Alfiero and Lucia
Palestroni Fdn.
Bergen County Dntl
Implant Study
Group
BonaDent
CenterPule-Sulzer
J. Thomas Chess
Norman Cranin
Ronald Cullen
Beverly Dunn
David Gimer
Kim Gowey
Green Dental Lab
David Hochberg

Bill Holden

Hybridge Network

Imaging Sciences

International

Brian Jackson

Brian Jackson Peter Jorgenson Frank LaMar William Locante Jaime Lozada Jeffrey Meister Richard Mercurio **National Council of** Dental Credentialing Org Osteohealth, Luitpold **Pharmaceuticals** Raiiv Patel **Piezosurgery** Joel Rosenlicht Jaehyun Shim Sterngold Frank Sung Emil Svoboda Stephen Swallow **David Vassos** Natalie Wong

2017 DONORS

Peter Zahedi

Diamond Club, \$10,000 - \$19,999 AAID Northeast District Nobel Biocare AAID Western District Implant Direct Sybron International Straumann USA

Elite Club, \$5,000 - \$9,999 AAID Central District Biohorizons Implant Sysstems, Inc. Treloar & Heisel

President, \$1,000 - \$4,999 Burton Balkin Bernee Dunson Adam Foleck

**David Hochberg** Nobuyuki Inada Shankar Iver Brian Jackson Rodney Mayberry Richard Mercurio James Miller Cheryl Parker Carol Phillips Frank Recker Trace Rutherford Hamilton Sporborg Emil Svoboda Maurice Valen Linda Weinfield Natalie Wong Matthew Young Peter Zahedi **Rocky Mountain Tissue Bank Tatum Surgical (Sun** Coast Dental)

Patron, \$500 - \$999 Craig Aronson Mario Cabianca Nicholas Caplanis Louis Clarizio Michael Freimuth Paul Kwon Justin Moody James Rutkowski Charles Samborski Jonathan Tsang

Platinum Club, \$20,000 – and more AAID AAID Southern District

Century Club II, \$200 – \$499 Thierry Abitbol Homare Akagi John Argeros Lion Berzin Arthur Dolt III Hassan El-Awour Ahmed Eltanty Vadim Firdman Christopher Hughes Koji Ito Kenneth Judy Harry Karna Michael Lamb Peter Martin Lawrence Nalitt Esther Ong RogerPhillips Joseph Pitts Michael Rivera S. Masoud Saidi James Spivey Michael Tobin Eric Veenstra Rodney Yergler

Century Club I, \$100 - \$199 Jihad Abdallah Gary Abercrombie Lazaro Acosta Sam Akhrass Afshin Alavi Muhanad Alhai Mohamed Al-Janabi Ramsey Amin **Donald Anderson** Sebastiano Andreana Leonard Anglis Ryaz Ansari Allen Aptekar Khurrum Ashraf Robert Bagoff

see Foundation p. 50

Mahmood Zaitr

# DO YOU KNOW WHAT THE AAID



Here are just some of your AAD Membership benefits:

## Improve the business of your practice with AAID resources

- Promote your membership and status with the AAID with the AAID logo showing your patients your membership with the Academy
- Utilize the various sample legal forms and other materials to personalize and use in your practice

#### Educate patients about dental implants

- Animated Patient Education Videos—videos that can be placed on your website or used chairside to help educate your patients
- Patient Education Brochures download FREE print-ready files of our three branded brochures, or customize them with your practice information

# CAN DO FOR YOU?

#### Obtain the best education through

AAID's comprehensive dental implant education

- AAID Annual Conference
- District Meetings
- AAID MaxiCourses<sup>®</sup>
- · Clinical Classroom, online educational videos
- Clinical Video Bite— Monthly email with a fulllength clinical lecture recording

#### Keep up on the latest news,

research, and techniques through AAID publications

- Journal of Oral Implantology, the AAID's official scientific journal— stay up to date with the cutting-edge research and clinical offerings
- AAID News, a quarterly newsletter featuring clinical, business, legal and industry information
- Implant Insight, a weekly e-publication that has the most current articles published from around the world about implant related topics around the world

## Distinguish yourself by earning

bona fide credentials in implant dentistry recognized by US court decisions

- Fellow
- Associate Fellow

## Develop relationships with other

#### dentists active in dental implants

- Annual Conference—meet with over 1,000 fellow dental professionals and learn from experts around the world
- District Meetings—convenient locations and the chance to network with peers
- A searchable online directory to keep you in touch with your colleagues



# **ACADEMYNEWS**

#### **Foundation**

continued from p.48

Nicholas Baker Susan Baker Juliann Balski John Barksdale Barry Bartee Vern Beckie Robert Beckmann Jeffrey Behar Richard Benninger Paul Bernstein Nabil Berry Randeep Bhullar Thomas Bieber Christopher Blair Wesley Blakeslee Dale Bolt Thomas Bonbright George Bork Harleen Braich William Brayer Michael Breault Steven Brock Stephen Brown John Bruns Robert Buhite Sr. Henry Bunch Steven Bussell Luis Calixto Karim Chaddadd J. Thomas Chess Walter Chitwood Jr. Joshua Chiu Christine Choe **Douglas Clepper** Grega Codelli Charles Conner Trevor Connor **Howard Cooper** Pivuse Das Daniel De Tolla John Di Gregorio Carmelo Domenicucci Nathan Doyel Kathrynne Dryke Christopher Durham Bryce Duskin

Jay Elliott Randal Elloway Travis Epperson Natalia Evans Scott Everhart Matthew Faith **Edward Farrell** Richard Featherstone Russell Fitton III Dennis Flanagan Yvan Fortin Gary Foster Blake Foust Thomas Fraser Kazuhito Fukuro Antoanela Garbacea Chris Gauquie Michael Gill Richard Glick Dennis Goetz Evan Gold Salomon Goldenbaum Jeffrey Grabiel Scott Gradwell Frederick Gustave Timothy Hacker Douglas Hammond Brien Harvey **Hubert Hawkins IV** Gregg Hendrickson Wm. Hickman **Dustin Holben** Bill Holden Kyungjae Hong John Hooker Yasunori Hotta Jerry Hu Keith Hudson Julianna Hukill David ladarola John Jamnik Krishnaswamy Jayadevan Eungyu Jeon John Jernigan Samuel Jirik Arjumand Mohamed Kabli

Donald Kahn

Atul Karia

Kirk Kalogiannis

Kyanduktha Kalantari

Michael Keller Brian Kilduff Eugene Kim Adam Kimowitz Istvan Kinizsi Craig Kinzer Kurt Kline Mark Kochman Michael Kolodychak Shinichi Komatsu Harold Krinsky Philip Kroll **Bradley Laird** Frederick Lally Carl Lavorata Robert Leale David Lee GunYeong Lee R Norman Lee Garry Lewis Perlin Loke John Lovoi John Lucia Abdul Majzoub William Maricondia **Douglas Martin** Kazuhiko Matsushita Andrew Matta Peter McDonald Richard McKane **Brent Meekins** Robert Miller Jack Mills John Moreau Jr. Michael Moreno William Morosky Hiroshi Murakami James Murphy Joe Murphy Frank Nelson Jr. Boyd Newsome Andrew Nguyen Michael Nishime Ken O'Brien Sako Ohanesian Gregory Olsen Steven Oltean James Oshetski Dharmesh Parbhoo Sanjay Patel Stella Patino Elza Pereira

Lenh Phui **Timothy Pieper** John Portschy Periklis Proussaefs Donald Provenzale Jr. Andrew Pupkin Henry Rabun Jr. Ramesh Raja Richard Rasmussen Reynaldo Reese Leon Roda III Kenneth Roll Christopher Rooney Randall Rose Joel Rosenlicht Dominique Rousson Gerald Rudick John Russo S. Shane Samy James Sandridge Jim Sands Raphael Santore Zina Sarsam Mark Scamardella Craig Schlie Raymond Schneider III Yasir Shakir Manoj Sharma Trevor Shew Syogo Shioji Harris Siegel Ryan Sill Kenneth Silvestri Theresa Simmons Cesar Simon **Dwight Simpson** Mark Simpson Lucy Sloan David Snyder Michael Sohl **David Solomon** Krystyna Sosnowski Dale Spencer Bryan Springer Fred Stalley Gary Steen Howard Steinberg David Striebel Jonathan Striebel Frank Stroud Frank Sung

John Sung

Stephen Swallow Richard Swanson H. Tadros Shigeya Takahashi Koichi Tamano Marika Tamano Thomas Tang **Dennis Tarnow** Pierre Tedders Gary Thiele William Thomson Vijayanayagam Thuthikaran Toshihiko Tominaga Hitoshi Toshimori William Tyler Gulabrai Ukani Takashi Usui Asvin Vasanthan Kirill Vasilyev **David Vassos** Michael Verber James Vito Ari Voudouris Dennis Wagner Hongwei Wang David Ward Terry Watson Josephine Weber Mark Whitefield Mark Wienberg **Brad Williams** Alan Winberry William Wolfersberger Charles Wylie Inwood Takashi Yokoyama Hongso Yoo William Young Derrick Ziemba Jack Zosky

Honor Roll, \$50 - \$99
Sergio Aguila
Ahmed Alkholeidi
Manoj Amin
Lisa Augustine
Stephen Barker
Aditya Bhawsar
Joseph Blum
Sanae Bouallali
Berrada

see Foundation p. 52

Todd Ealy

Gurbuz Edeer

Edgard El Chaar

# Finally!

# **Manage Ailing** & Failing Implants.

- Perform minimally invasive peri-implantitis procedures with the easy, portable and affordable Waterlase Express™ All-Tissue Laser.
- Access subgingival infected implant and in-between threads without reflecting a flap.
- Remove >98% of biofilm on infected titanium implants without significantly affecting surface temperature.\*

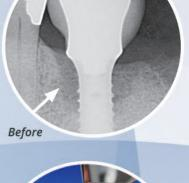


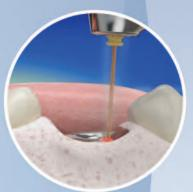
Waterlase



\*Data on File. Case images courtesy of Dr. Todd Jorgenson. @2018 BIOLASE, Inc. All rights reserved.

12 Months After









# 2018 Candidates for Credentialed Membership

When the Admissions and Credentials Board holds its 2018 annual meeting and oral/case examinations in Chicago, April 28 - 30, it will consider 128 applications for credentialed membership. Thirty-eight have applied for Fellow, 2 for reinstatement of Associate Fellow, and 86 for Associate Fellow.

# **Candidates for Fellow**

Song Ahn, DDS, Houston, TX Kirk Anthony Kalogiannis, Abdul Rahman Alas, DDS, Bakersfield, CA Craig I. Aronson, DDS, Blauvelt, NY George Athansios, DMD, West Milford, NJ Suheil M. Boutros, DDS, Grand Blanc, MI Mikey Elvis Calderon, DDS, Bay Shore, NY Karim El Nokrashy, DDS, MS, Stockton, CA Natalia Evans, DMD, North Vancouver, BC, Canada James E. Ference, DMD, Johnstown, PA Michael S. Freimuth, DDS, Wheatridge, CO Ihab M. Hanna, DDS, Redwood City, CA

Keith Hudson, DDS, Beverly

Atef Ismail, Cairo, Egypt DMD, Lyndhurst, NJ Eugene Y. Kim, DDS, San Diego, CA Fred J. Kim, DDS, Redondo Beach, CA Adam Kimowitz, DMD, Denville, NJ Jewel Landy, DDS, St. Georges, Bermuda Keith R. Lawson, DDS, Calgary, AB, Canada Gregory Lehnes, DMD, Sea Girt. NJ Herbert M. Mendelson, DDS, Owings Mills, MD Polly Michaels, DMD, Weeki Wachee, FL Winston Muditajaya, DDS, Pico Rivera, CA Lawrence Nalitt, DDS,

Brooklyn, NY

Gadia Peabody, DDS, Muskegon, MI Christopher Petrush, DDS, Pleasant Hill, CA Michael A. Pikos, DDS, Palm Harbor, FL Maria Rotondi, Woodbridge, ON. Canada S. Masoud Saidi, DMD, Langley, BC, Canada Raymond Schneider, III, DDS, Green Bay, WI Bart W. Silverman, DMD, New City, NY Lucy Sloan, DDS, La Vergne, Ghassan Sroujieh, DDS, Glendale, AZ David Taler, DDS, Carmel, IN Jonathan Tsang, DMD, Abbotsford, BC, Canada Asvin Vasanthan, MDS, Roseville, CA

Matt Welebir, DDS, Las Vegas, NV Stuart M. Youmans, DDS, Casper, WY

#### **Candidates For Reinstatement as Associate**

Chandra Sekhar Nakka, MDS, Hyderabad, Telangana, India Joji Markose, MDS, Dubai, United Arab Emirates

# **Candidates For Associate**

Osama Jamal Abdel-Qader, BDS, Alain, Abu Dhabi, United Arab Emirates Michael Adam Adragna, DDS, Marrero, LA Seyed Hamzeh Aghaie

see Candidates on p. 54

#### **Foundation**

Hills, MI

continued from p.50

Ralph Bozza Firas Bukai Frank Butler Jr. Lee Anne Campbell Francis Chan Irbad Chowdhury Michael Cohen Jeffery Cox Bui Cuc William Dapper **David Domaas** Jeffrey Evanko M. Fagan III Frederick Faustini

Andrew Flipse Maureen Fraser Kevin Frawley David Fry Jr. Masafumi Furuhashi **Emerson Godbolt** Nick Governale Mark Grenadier Nicolas Gutierrez Juhyo Ha Terrence Hunt Long Huynh Aleksandar Janic Ernest Juean Warren Kaggen Keiji Kasai David Kerr

Shen-Po Ko Mohammed Fadi Kolagasi Narbeh Kureghian Albert Kurpis **Donald Liberty** Joseph Marini Charles Martin Jorge Martinez Hiroki Matsubara Stan Montee **Darrell Morton** Fernando Munguia Walter Neuhaus Nowshir Nissar Takashi Niwa Michael Novak

Walid Odeh Rimmie Pandher Dongjin Park Nghia Neal Pham Mitchell Pierce Jr. Robert Rebert Jr. Neal Redman Sammy Rivera Adames **Aristides Rotsos** Victoria Rubinoff Vicente Sada Joseph Schmidt Don Shuen Roberto Sosa Mark Stockwell **Brad Strober** Johann Styger

**Douglas Sweeney** Akira Takahashi Atsushi Takahashi IIIva Tarasenko Tor Tegnander Fathima Thajudeen Jan Vaartjes Emil Verban Jr. Sanjeevan Virk Michael Wing Margaret Wojda Wonhi Woo **David Wright** Xuetao Xie Hiroshi Yasuoka





The California Implant Institute offers three comprehensive 6-Day Live-Patient Surgical Externship Programs.

Doctors ready to put theoretical knowledge into practice are able to do so with the guidance of world renowned faculty and while using the latest equipment. Each morning begins with 3 - 4 hours of treatment planning from actual patient CT scans. All patients are from the U.S. and pre-selected for each program. Doctors see the type of cases they would see at their own practices, without any language barrier.

Lecture materials and surgical videos are provided prior to the course to enhance the learning experience during the externship.

#### **Tuition Includes**

48 CE units, course certificate, all course materials including Nobel Biocare implants, transportation (from San Diego Airport to the CII Baja Campus and back) and daily meals.

Faculty: Dr. Louie Al-Faraje, Dr. Steven Hurst, Dr. Mamaly Reshad, Dr. Barry Hillam and Domenico Cascione, CDT. More faculty members on our website.

## BASIC TO ADVANCED IMPLANT SURGERY COURSE

A highly comprehensive program that covers a wide range of case selections. Doctors will gain hands-on experience placing 16-24 implants per program. Each doctor will surgically place 8-12 implants and assist in placing 8-12 implants.

Some of the procedures doctors will develop & strengthen during the program are:

- · Suturing and flapping techniques
- · Edentulous and immediate extraction socket placement
- · Alveoloplasty and simultaneous bone grafting with implant placement

## ADVANCED BONE GRAFTING PROCEDURES COURSE

For doctors with extensive experience placing implants and interested in learning how to perform advanced procedures. Doctors will gain direct experience performing 8-10 advanced implant / bone-grafting procedures. Each doctor will be assigned 4-5 surgeries and assist in 4-5 surgeries.

Surgeries are selected from the following procedures:

- · Sinus elevation through the lateral window
- · Sinus elevation through the osteotomy site
- · Maxillary alveolar ridge expansion using a split-cortical technique
- Mandibular alveolar ridge expansion using Pedicled Sandwich Plasty (PSP)
- · Block bone grafting

## ALL-ON-4° & FULL-ARCH IMMEDIATE LOADING COURSE

Program covers all aspects from treatment planning to surgical, prosthetic and laboratory phases of the Full-Arch Immediate Loading procedures; for edentulous patients and those with terminal dentition. Each doctor will be assigned two All-on-4® / Full-Arch Immediate Loading cases and assist in two cases.

Doctors will learn the following:

- Evidence-based protocols for proper treatment planning of Full-Arch Immediate Loading cases, including treatment planning for All-on-4® cases
- · How to properly place the implants in the All-on-4® configuration
- · How to perform the occlusal registration
- · Prostheses design
- Biomechanics for the All-on-4® protocol
- · All-on-4® occlusion
- · How to fabricate provisional & definitive prosthetic options
- · How to solve potential All-on-4® complications & more



# **ACADEMYNEWS**

#### **Candidates**

continued from p.52

Kakroudi, DDS, Thornhill, ON, Canada Ashish Agrawal, BDS, MDS, Varanasi, Uttar Pradesh, India Edgar Alb, DMD, Woodbridge, NJ Aparajitha Anthati, BDS, Ochorios, Jamaica Brian K. Armstrong, DMD, Conway, SC Iohana Asmarandei, DDS, Kew Gardens, NY Tim Bacsa, DDS, Indianapolis, IN Jasvinder Singh Badwalz, DMD, Merced, CA Fadi Bitar, DDS, Yucaipa, CA George Bork, DMD, Hampton, NJ Carl H. Boykin, DDS, Jackson, MS Matthew Carl Byars, DDS, Lakewood Ranch, FL Gregory Allen Calloway, DDS, Lee's Summit, MO Daniel Capponi, DDS, Napa, CA Serge Chausse, DMD, Montreal, QC, Canada Tarana Chengappa, BDS, Vijayanagar, Mysore, Karnataka, India Benjamin Cope, DDS, El Dorado Hills, CA Adam W. Crow, DDS, Chattanooga, TN Vrushali Damle, DDS, Manteca, CA Josh de Graffenried, DDS, Kilgore, TX Gautam K. Dogra, BDS, DDS,

Rohini Fernandes, DDS, West Orange, NJ Ahamed Furkan Fouzan, BDS, Colombo, WP, Sri Lanka Anthony Marshall Gacita, DMD, Voorhees, NJ Jonathan Geleris, DDS, Walnut Creek, CA Cody Eugene Gronsten, DDS, Mitchell, SD Jason T. Herres, DMD, Mount Keith M. Long, DDS, Joy, PA Asaf Steven Hever, Westlake Village, CA Jonathan K. James, DDS, Harlingen, TX Sarah Jockin, DDS, Lutz, FL Steven Brian Johnson, DDS, New York, NY Arjumand Mohamed Akhtar Kabli, BDS, Dubai, United **Arab Emirates** Kuma Kalaria, DDS, Kendall Park, NJ Pongrapee Kamolroongwarakul, DDS, Monterey Park, CA Christopher Keldsen, DMD, Bend, OR Koushyar Keyhan, DDS, Saratoga, CA Joonsuk Kim, DDS, Icheonsi, Gyeonggi-do, South Korea Junmo Kim, DDS, Gwangmyeong-si, Gyeonggi-do, South Korea Sage Pollack, Denver, CO Akshaya Ashok Kulkarni, MDS, Abu Dhabi, Abu Dhabi, United Arab **Emirates** Yuuki Kurita, DDS, Okazaki,

Aichi, Japan

Kazuya Kusunoki, DDS, Hohu-City, Yamaguchi-Pref, Japan Patrick Kha Dang Le, DMD, Orange, CA Kwangwon Lee, DDS, Seoul, South Korea Alexander Lezhansky, DDS, New York, NY Henry Allen Long, Jr., DDS, Lakeport, CA Kelseyville, CA Joseph Manahan, DMD, Los Angeles, CA Jacob McInnis, DDS, Kenner, Koichi Tamano, DDS, LA Pinali Javeri Menon, DDS, Edison, NJ Arthur James Mowery, DMD, Gainesville, FL Taesoo Myeong, DDS, Pohang-si, South Korea Matt Nehl, DDS, Belle Fourche, SD Nowshir Nissar, BDS, Mississauga, ON, Canada Anthony James Olson, DDS, Canton, SD Prashant S. Parmar, BDS, DDS, Turlock, CA Darshan Patel, DMD, Deland, Sanjeevan Virk, DMD, Jayraj Patel, DMD, Sanford, FL Elzbieta Maria Paul, DDS, New York, NY Peyman Raissi, DDS, Nashville, TN Carley Rapoport, DMD, Westmount, QC, Canada Satish Reddy, DDS, Chicago, Patrick Silvaroli, DMD, Reno, NV

Kyungmok Sim, DDS, Busan, South Korea Natalie Socque, DMD, Chateauguay, QC, Canada Yoshinori Suga, Osaka, Japan Mary-Anne C. Svoboda, DDS, Brampton, ON, Canada Sajid Syed, DMD, Stoney Creek, ON, Canada Masaki Takada, DDS, PhD, Takamatsu, Kagawa, Japan Akira Takahashi, DDS, PhD, Kanagawa, Japan Sapporo City, Hokkaido, Japan Kohta Tanaka, DDS, Osaka, Japan Matt Teale, DDS, Hot Springs, AR Sebastian Thomas, BDS, MDS, Kottayam, Kerala, India Jared Thompson, DMD, Forest Grove, OR Mays Tokatly, DDS, Farmington Hills, MI Brendan Vahey, DDS, MSC, Santa Fe, NM Meriden, CT Matthew Walton, DDS, Greenwood, IN Janice J. Wang, DDS, Walnut Creek, CA Michael Wehrle, DDS, Hurst, TX Alex Wong, DMD, Vancouver, BC, Canada Benson Wong, DMD, Kelowna, BC, Canada Donghyeob Woo, DDS, MS, PhD, Busan, South Korea

Sacramento, CA

# Dental Marketing So Powerful, It's Like Having Another Employee Care For Your Smile Spring Stries Cornal

It doesn't take sick days. It doesn't need health insurance. It only needs to know your goals, and then it empowers you and your staff to reach them. If you'd rather be a dentist than a web designer, call us before 6/30/18.



The AAID is pleased to welcome the following new members to the Academy. The following members joined between September 13. 2017 and November 24, 2017. If you joined the Academy recently and your name does not appear, it will be listed in the next issue. The list is organized by state and then alphabetically by city.

International member list is organized by country, province (if available), and city. Contact your new colleagues and welcome them to the Academy.

#### **Alabama**

Jessica Kleinschmit, Birmingham

#### Arizona

Andrew Sloan, Phoenix Jerry Burns, Sun City West Joshua Dorris, DMD, Gilbert Patrick Loftus, Glendale Tyler Bond, DMD, Glendale

#### Arkansas

Christopher Larson, DDS, Van Buren

#### California

Adam Shinkawa, DDS, Fresno Ali Jazayeri, Irvine Ali Riazi, Mission Veijo Birva Jones, DDS, West Hills Cory Timbers, San Jose Eric Williamson, Loma Linda Gerald Shinkawa, DDS, Fresno Grayson Palmer, DDS, Eureka Gurkamal Sandhu, Elk Grove Jennifer Pham, Garden Grove Joel Wong, Sacramento Kanchan Sawlani, Los Angeles Kevin Chung, Loma Linda Kirollos Riad, Foothill Ranch Manindirjit Kaur, San Pablo Michael Cho, La Palma Muhammad Ayyubi, DDS, Modesto

Neil Sangani, Walnut Parul Aggarwal, San Jose Pongrapee Kamolroongwarakul, DDS, Monterey Park Robert English, DDS, South San

Francisco

Rosario Holland, DDS, Lawndale Safa Khaleel, Mountain View Sanna Charlie, DDS, San Ramon Sayali Kulkarni, Sunnyville Shivani Gupta, San Carlos Steven Debulgado, DDS, Redlands

Tomas Garcia, DDS, Calexico Tony Lee, DDS, Yorba Linda

#### Colorado

Bryan Villescas, DDS, Highlands Ranch

Chris Barrett, Centennial Constance Quintero, Fountain Diem Cao, Aurora Joeseph Potter, Denver Williams Thornell, DDS, Pagosa Springs

#### Connecticut

Aarti Jawa, DMD, Stamford

Gerald Birmingham, DMD, Milford

Krithika Jayaprakash, DDS,

Lakshmi Bethi, DMD, North Haven

Robert Aledort, Danbury

#### **Florida**

Adarsh Mehta, DMD, Clearwater Gregory Oxford, DDS, PhD, Saint Augustine Isabell Oxford, DMD, Saint Augustine

Larysa Smith, DDS, Boca Raton Linda Johnson, DMD, Saint Augustine

Luis Fornaris, Miami Mehrdad Daneshgar, Coral Springs

Shohreh Ghasemi, Fort Lauderdale

#### Georgia

Jack Bell, Warner Robins

#### Illinois

Agnieszka Iwaszczyszyn, DMD, Des Plaines

Anna Kolencherry, Willowbrook Brian Fitz, DDS, Streamwood John Lee, Carterville John Shelton, DMD, Metropolis

#### Indiana

Devanshu Chowdhary, Indianapolis Jennifer Fontaine, DDS, LaPorte

#### Iowa

Bill Skinner, DDS, Johnston Jay Jensen, DDS, W. Des Moines

Matthew Zwart, DDS, Orange City Michael Davidson, Urbandale

#### Louisiana

Ethan Truong, DDS, Lafayette Jennilee Nolan, DDS, Monroe Mark Foster, New Orleans Matthew Hicks, Destrehan Wayne Gary, New Iberia

#### Maine

Michael Harper, DMD, Fryeburg

#### Marvland

Anush John, DMD, Lutherville Timonium Jay Moon, DDS, Sykesville Shanar Nasserifar, Baltimore

#### Massachusetts

Dean Chang, Lynfield Di Liu, DDS, Quincy

John Coyne, Brockton Nan Chen, Quincy Paul Kang, Maldan Saadia Aziz, Hyde Park Ummesalma Dhariwala, DDS, Northborough Victor Nyakundi, Needham Heights

#### Michigan

Evan Sachs, DDS, Dearborn Firas Belbeisi, Ypsilanti James Young, DDS, Washington Joseph Abiad, DDS, Southgate Maggie Silvasi, Royal Pak Nasem Ballo, Sterling Heights Nathan Martzke, Royal Oak Robert Taylor, DDS, Bay City

#### Mississippi

Loren Robinson, DMD, Union Zachary Wallace, DDS, Ridgeland

#### Missouri

Claire Williams, Saint Louis Joshua Prather, DDS, Columbia

#### Nevada

Amirali Aghili, DMD, Las Vegas Anthony Saad, Las Vegas Brady Petersen, DMD, Las Vegas Brandon Terhune, Las Vegas Brian Jones, DMD, Henderson Chris Schweiger, Las Vegas Cody Besso, Reno Dominique Dela-Cruz, Las Vegas Henry Nguyen, Las Vegas Kung Ou, Las Vegas Mason Tran, Las Vegas Naweed Najand, Las Vegas Tyson Gardner, Las Vegas

#### **New Hampshire**

Jeffery Yelle, DDS, Center Conway

#### **New Jersey**

John Ding, Howell

Ahmed Beheiry, DDS, Union Alejandro Pereda, DMD, Bloomfield Alka Panwar, Jersey City Cyril Beard, DDS, Red Bank Dane Avondoglio, DMD, Andover Harman Sohal, DMD, Jersey City Harmanpreet Kaur, DDS, Edison Howard Spruill, DMD, Hillsborough Janice Lee, Montvale

Kevin Murawski, DMD, Hoboken

Mark Bydalek, DMD, Sergeantsville

Maxim Godko, DDS, Hanilton

Neelu Parmar, Old Bridge NEHA AGARWAL, BDS, Clifton

Pinky Bhavsar, DMD, Lyndhurst

Raysa Martin, DDS, Ridgewood

Samuel Botros, DDS, North Brunswick

Stephen Kondorossy, DMD, Somerset

Subanitha Thirunavukkarasu, DDS,

Jersey City Susan Curley, Wall Sushmitha Jeeri, DDS, Mays Landing

#### **New Mexico**

Sasan Ghaffari Garakani, DDS, DMSc, Albuquerque

#### **New York**

Asmat Syed, Flushing Boris Israilov, Rego Park Elad Yossefi, Queens Feliciano Espaillat, Bronx Inessa Safarov, Setauket Janet Wong, DMD, Oneonta John Matthes, New York Juan Espaillat, DDS, Spring Valley

Linda Maiorano, Suffern Nabitha Kanagaratnam, DMD, Utica

Perri Malek, Brooklyn Rafael Muniz, DDS, Jackson Heights

Rena Kreitman, DMD, New York

Ross Morgan, New York Roxolana Maged, DDS, Utica

Ryan Reichelt, DMD, Islip Terrace

Saleh Elahwal, DDS, Brooklyn

Spenser Morgan, New York Terry Lin, Katonah Tina Patel, New York

#### **North Carolina**

Bradley Conway, DMD, Concord

Gervender Bhatti, Fayettville Michael Wilhite, DMD, Davidson

Yakeika Vann, DDS, Charlotte

#### Ohio

Brandon Kroffke, DDS, Brunswick Chad Ollom, New Albany Lufti Nassar, Rocky River Mark Kriwinsky, DDS, South Euclid Pooja Banga, Westerville Victor Erminy, DDS, Avon Lake

#### Oklahoma

Mark Gaches, DDS, Tulsa

#### Oregon

Aleksandr Lyashenko, Beaverton

Alfred Borromeo, Salem Andrew Smith, Klameth Falls

Daniel Fredrickson, Junction City

Daniel Gailis, Klamath Falls Gordon Stanger, Siletz John Turner ,DMD, Bend Kyong-Hwa Moon, Tigard Matt Starley, DMD, Astoria Michael Martins, North Bend Nathan Tanner, Grants Pass Samuel Chen, DDS, Portland

#### Pennsylvania

Andrew Branton, DMD, Allentown

Andy Shieh, Warrendale Anthony Baddoo, DDS, Easton

Roland Nomie, Bethlehem Yongkun Kim, Jenkintown

#### **South Dakota**

Alex Kusek, Sioux Falls William Reardon, DDS, Yankton

#### Tennessee

Noelan Schafer, DMD, Memphis

#### Texas

An Le, DDS, Plano
Azhar Ahmed, Lubboc
Brad Jetton, DDS, Houston
Bruce Matson, DDS,
Houston
Bryan Ngyuen, Irving
Charles Town, Woodway

Bryan Ngyuen, Irving
Charles Town, Woodway
Colin Lathrop, DDS, katy
Daniel Bove, DDS, Houston
Gary Pointer, Fort Worth
Gerard Macy, DDS, Mabank
Greg Kunz, DDS, Beaumont
Hemanth Samuel, Houston
Hieu Truong Do, DDS,
Houston

Hooman Samani, Austin Humam Najjar, DDS, San Antonio

Jaspreet Gill, DDS, murphy Jefferson Cowling, DDS, Marble Falls

Jin Hao, DMD, Houston Jin Park, DDS, Houston Martin Pak, Frisco Michael Smith, Pearland Ricardo Ochinang, DMD,

San Angelo Saumya Sehgal, DDS, MDS, Dallas Timothy Hill, DDS, Ingleside Todd Anderson, Dallas Varghese George, DDS, Mesquite

#### Utah

Frank Austin, DDS, Salt Lake City James Gruber, DMD, Kearns Michael Van Leeumen, DMD, Salt Lake City Rachana Hegde, MS, South Jordan.

#### Virginia

Ahmed Boraey, DMD, Alexandria Edgardo Loyola, BDS, Chantilly Jason Lipscomb, DDS, Fredericksburg Simren Mahal, Ashburn

#### Washington

Ingy Aly, BDS, Vancouver Keng-Hao Chang, Othello Kwansoo Lee, Spanaway Ryan Chuang, Everett Sonali Sharma, Kirkland Sungjun Hwang, Federal Way

William Webley, DDS, Everett

Willie Fugere, Poulsbo

#### Wisconsin

Elizabeth Yahiro, WI Jeri McCombs, DMD, Beaver Dam Joseph Olsen, Neenah

#### **Bahrain**

Abdul Mossa, AlHidd

#### Bermuda

Frances Betts, Paget

#### Canada

Amin Ebrahim Soltani, DDS, Victoria Arvind Singh, Calgary Cornel Gabor, Vancouver Ed Cheng, Burnaby Gerrit Van Schalkwyk, Vancouver Greg Barrett, Fruitvale Greg Kosar, Winfield Hemant Jaiswal, Didsbury Ian Smillie, Mission Jian Ma, Richmond Hill John Tran, DDS, Calgary Lila Popa, West Vancouver Neil Appelbaum, Vancouver Norina Leung, Surrey Rodaline de La Cruz, Surrey Shahdad Ayoughi, DDS, DMD, Vancouver Tiffany Cheung, DMD,

Burnaby

## Tim Cheung, DMD, Delta Mexico David Holguin, DDS, cd

**Egypt** juarez Abdelrahman Bersy, Cairo

# New Student Members

#### Arizona

Nick Novakovich, DMD, Peoria

#### Maryland

David Morabito, Crownsville

#### Minnesota

Trent Neisen, Saint Paul

Aref Alnaib, Heliopolis

Chaoukat Al-sakati,

Hussien Mohamed.

Mohamad Mohamed,

Heliopolis

Heliopolis

Heliopolis

Mohamed Hassan

October City

Heliopolis

Mohamed Ghanaiem,

Mohamed Fouda, BDS,

Mohandessien

Raji Hajeb, Heliopolis

Sherif ElHassan, BDS,

Tarek Fahmy, Heliopolis

Nikeeta Patankar BDS

Hideaki Sugou, DDS,

Nagano-ken

Mumbai, Maharashtra

Arash Aboui Mehrizi. DMD.

Hiroyuki Matsumoto, DDS,

Shin Nakano, DDS, Aichi-

Shingo Inada, DDS, Tatsuno

Takahiro Nishio, DDS, Aichi

Yoichi Mogami, DDS, Osaka

Yusuke Hara, DDS, Miki-shi

Ho Chul Noh, DDS, Jeonju

Ahmad Al-Sahli, Kuwait

Yoshiki Kuzushima, DDS,

Takeshi Nagai, DDS.

Nagano-ken

Heliopolis

Tehran

Japan

Aichi

Aichi

Korea

Kuwait

Salma Mahmoud, Heliopolis

Bassem Haddad, Heliopolis

Mahmoud, BDS, 6th of

#### **New York**

Allison Rascon, DDS, New York

#### Utal

Leigh Ann Wahl, South Jordan

Oman Dalal Al

Dalal Al-Hakeem, Oman

#### Qatar

Ahmed Qassem, Doha

#### Saudi Arabia

Ahmed Seiam, Riyadh Mohamed Elmahy, BDS, Jeddah

#### **South Korea**

Jingyu Chang, DMD, Gyunggi Lee Jae, Jeollabuk-do Minsic Jeong, Kyungkido Ryu Jeong Min, DMD, Gyeonggi-do Sung Min Lim, busan Taehyung Lim, Seoul Young-Jun Kim, Gyeonggi-do

#### **United Arab Emirates**

Amal Al Shamsi, Abu Dhabi Amal Ghanem, DDS, Abu Dhabi Apila Ali, Abu Dhabi

Anila Ali, Abu Dhabi Aqeela Zafar, Al Ain Ashok Prabhakaran, Al Ain Fadi Anaie, BDS, Dubai Fatima Mohammed Bin Eshaq, Abu Dhabi Husain Ridha Shwaylia, Al

Maysa Saleh, Abu Dhabi Mohamed El-Agroudy, DDS, Abu Dhabi

Mohammed Abdullah Allahham, Al Ain

Murad Aisheh, Abu Dhabi Mustafa Tahir, Al Ain Nooruldeen Al Nokheili, Abu

Dhabi
Rekha Jayakumar, Abu

Dhabi
Reshma Parveen, Al Ain

Reshma Parveen, Al Ain Sarmad Al-Chalabi, DDS, Dubai

Selwan Ebrahim Askar, Abu Dhabi

Tabarak Elyan, Abu Dhabi

# CONTINUINGEDUCATIONBITE



# U.S. and Canada AAID MaxiCourses®

#### Augusta University MaxiCourse®

Augusta, GA

Co-Director(s): Michael E. Pruett, DMD, and Douglas Clepper, DMD March through November Contact Name: Erica Schlachter Email: eschlachter@augusta.edu Phone: 800-221-6437 or 706-721-3967 Website: www.georgiamaxicourse.com

#### Chicago Midwest AAID MaxiCourse®

Chicago, IL

Co-Directors: Natalie Wong, DDS, and

Adam Foleck, DMD June – August

Contact: Linda Shouldice Phone: 416-566-9855 Email: linda@ti2inc.com

Website: www.chicagomaxicourse.com

#### Las Vegas MaxiCourse®

Englewood, NJ

Director: John Minichetti, DMD Co-Director: Shanker Iyer, DDS, MDS

Contact: Esther Yang

Email: esther.englewooddental@gmail.com

Phone: 201-871-3555

Website: www.aaid-maxicourse.org

# Loma Linda University/AAID MaxiCourse®

Loma Linda, CA

Director: Jaime L. Lozada, DMD Co-Director: Mathew T. Kattadiyil, DDS,

MDS, MS March – December Contact: Annabelle Galvan Email: Igalvan@lluedu.com Phone: 909-558-4685

Website: www.llumaxicourse.com

# New York MaxiCourse® in Implant Dentistry

Bronx, NY

Co-Directors: John Minichetti, DMD, and

Joseph C. D'Amore, DDS

Contact: Esther Yang

Email: esther.englewooddental@gmail.com

Phone: 201-871-3555

Website: www.aaid-maxicourse.org

# Nova Southeastern University Implant MaxiCourse®

Fort Lauderdale, FL Jack Piermatti, DMD October – June

Contact: Linnette Dobbs-Fuller Email: flinnett@nova.edu Phone: 609-314-1649

Website: www.dental.nova.edu/ce/courses/ 2017-2018/maxi-implant-course.html

#### Oregon-AAID Implant MaxiCourse®

Eugene, OR

Director: Shane Samy, DMD

September - June

Contact: Jamie Christianson

Email: jamie.maxicourse@gmail.com

Phone: 800-603-7617

Website: www.oraaidmaxicourse.com/

#### Puerto Rico MaxiCourse®

San Juan, PR

Director: Hilt Tatum, DDS

Co-Director: Jose Pedroza, DMD, MSC

September – June Contact: Miriam Montes Email: maxicourse@gmail.com

Phone: 787-642-2708 Website: www.theadii.com

#### **Rutgers University of Dental Medicine**

MaxiCourse® Newark, NJ

Director: Jack Piermatti, DMD

September – June

Contact: Janice Gibbs-Reed, MA, CMP

Email: gibbs@sdm.rutgers.edu

Phone: 973-972-6561

Website:

sdm.rutgers.edu/CDE/Maxi-Course

# TexMAX® Dental Implant Education MaxiCourse®

League City, TX

Director: Jay Elliott, DDS November – October Contact: Jackie Martinez

Email:

Jackie@texasimplanteducation.com

Phone: 281-703-9468

Website: www.texasimplanteducation.com

#### Ti-MAXInstitute Maxicourse®

Waterloo, ON

Director: Rod Stewart, DDS Co-Director: George Arvanitis, DDS

September – June Contact: Chantel Furlong Phone: 905-235-1006

Email: info@timaxinstitute.com Website: www.timaxinstitute.com

#### **AAID Vancouver MaxiCourse®**

Vancouver, BC

Director: William Liang, BSc, DMD

September – June Contact: Andrew Gillies Email: andrew@implant.ca Phone: 604-330-9933

Website: www.vancouvermaxicourse.com

## Washington, D.C. (Mid-Atlantic) MaxiCourse®

Washington, D.C.

Director: Bernee Dunson, DDS

March – December Contact: Keonka Williams

Email: dcmaxi@dunsondental.com

Phone: 404-897-1699

Website: www.dcmaxicourse.com

#### Outside U.S. and Canada MaxiCourses®

Japan MaxiCourse®

Nagoya, Japen

Director: Yasunori Hotta, DDS, PhD December – November Email: hotta-dc@ff.iij4u.or.jp Phone: +81-52-794-8188 Website: www.hotta-dc.com

#### MaxiCourse® Asia

Abu Dhabi, United Arab Emirates, Bangalore India

Contact: Shankar Iyer, DDS, MSD

TBD (UAE)

February – TBD (Bangalore) Contact: Dr. Syed Khalid

Email: drsyedkhalid@hotmail.com Website: www.maxicourseasia.com

#### Korea MaxiCourse®

Gyeonggi-do, South Korea Director: Jaehyun Shim, DDS March – December

Contact: Kyungim Yeom
Email: ykimichelle@gmail.com
Website: www.koreamaxicourse.com

#### Egypt MaxiCourse®

Cairo, Egypt

Co-Directors: Kim Gowey, DDS;

Shankar Iyer, DDS, MDS

April - May

Contact: Dr. Mahmoud Kohail Email: mahmoudkohail@ascde.com

Phone: (002) 01141403350 Website: www.ascde.com/program/maxi

#### China MaxiCourse®

Shanghai, China Director: Jaime Lozada, DMD Co-Director: Joey Chen, DDS, MS

July – March Contact: Joey Chen

Email: anshindental@gmail.com

Phone: +86 21-61364635 or 909-558-4685 Website: www.college.dental360.cn/

zhongzhimg

#### MaxiCourse® Malta

Kalkara, Malta

Co-Directors: Dennis Flanagan, DDS,

MSc; Shankar Iyer, DDS, MDS

Fall 2018

Contact: Dennis Flanagan Email: dffdds@comcast.net

Website: www.maxicoursemalta.com

# Courses presented by AAID credentialed members\*

#### **U.S. LOCATIONS**

#### 24 Hour Teeth

Spring Hill, FL September 21 – 22, 2017 January 25 – 26, 2018 March 29 – 30, 2018

Contact: James W. Gibney, DMD, JD

Phone: 352-686-4223 Email: jwgibney@atlantic.net Website: jameswgibneydmd.com

#### Live Surgical Mini-Residency & Live Surgery Weekend John C. Minichetti, DMD

John C. Minichetti, DMI Contact: Esther Yang Phone: 201-871-3555

Email: info@englewooddental.com Website: www.dentallearningimplant

center.com/ce-courses

#### California Implant Institute

1 Year Comprehensive Program in Implant Dentistry

San Diego, CA

4 sessions; 5 days each

300 CE credits

Institute

Dr. Louie Al-Faraje, Academic Chairman LIVE patient courses also offered by the

Phone: 858-496-0574

Email: info@implanteducation.net Website: www.implanteducation.net

#### **Foundations in Implant Dentistry**

Dr. Michael Gillis

Session 3: April 5 – 7, 2018 Halifax, Nova Scotia Contact: Denise Robicheau Phone: 902-405-0077

Email: admin@gillisdentalimplants.com

#### Laser Pocket Reduction & Diode Training for the Dental Professional

Sioux Falls, SD Edward Kusek, DDS Contact: Kristi Meyer Phone: 605-371-3443

Website: www.drkusek.com/courses.html

# Live Surgical Prettau Zirconia Implant Bridge Course

Michael Tischler, DDS; Scott Ganz, DMD; Claudia Patch, DMD

Tischler Dental Laboratory

Woodstock, NY Contact: 845-679-2737

Website: www.prettaucourse.com

#### Midwest Implant Institute

Drs. Duke & Robert Heller Advanced Courses:

(305) Implant Prosthetics

(601) Bone Grafting & Sinus Elevation

(602) Digging Out of Problems

Contact: 614-505-6647

Email: lisa@implantdentist.org Website: www.midwestimplantinstitute.com

#### Mini Residency

Director: Shankar Iyer, DDS, MDS September – June, Bi-weekly

100 hours CE credit

Approved by NJ State Board of

Dentistry

Contact: Dr. Shankar Iyer Email: drsiyer@aol.com Website: www.smileusa.com/

mini-residency-us

#### **Pikos Implant Institute**

Michael A. Pikos, DDS Soft Tissue Grafting Sinus Grafting

Advanced Bone Grafting

Guided Full-Arch Immediate Implant

Reconstruction Contact: Alison Thiede Phone: 727-781-0491

Email: learn@PikosInstitute.com Website: www.pikosinstitute.com/ programs-and-courses/course-

continuum-overview/

#### **University Implant Educators**

Director: Francis Jones, DDS, MBA, AFAAID

San Diego, CA 1,3,4 Day Courses

All Courses are intensive surgical externships with live patient care.

Contact: Grace Terranova Phone: 877-709-6623

Email:

info@universityimplanteducators.com Website:

www.universityimplanteducators.com/implantology-courses-schedule

#### **CANADA**

#### The D.M. Vassos Dental Implant Centre Introductory & Advanced Surgical & Prosthetic Programs

Dr. D.M. Vassos

Mentor Program - Hands-on Program over

six Saturdays

Location: Edmonton, Alberta, Canada

Contact: Rosanna Frey Phone: 780-488-1240

Email: rosanna@dmvassos.com Website: www.dmvassos.com

#### The BITE Club

For those not ready for the AAID Vancouver MaxiCourse®. Didactic study club to introduce you to the world of oral implantology.

Contact: Andrew Gillies, Education

Coordinator Phone: 604-330-9933

Email: andrew@implantconnection.ca

Website: www.thebiteclub.ca

# "Hands-On" Introductory to Advanced Surgical and Prosthetic Implant Courses with Live Surgery.

Dr. Robert E. Leigh, Director Year-round, Custom Tailored and 5-DAY

MINIRESIDENCY Courses

Location: Leigh Smile Center, Alberta,

Canada

Contact: Corie Zeise

Phone: 1-888-877-0737 (Toll Free) Email: coriemanager@gmail.com Web Sites: www.leighsmilecenter.com

#### **Implant Connect: Prosthetic Course**

William Liang, DMD, Director

One-year program that will cover patient selection, treatment planning, occlusal considerations and how to incorporate implants into your practice.

Email: andrew@implantconnection.ca

Website: www.cditc.ca

#### **Pacific Implant Institute**

Dr. Ron Zokol

Comprehensive Training in Implant

Dentistry

September through June

Location: Vancouver, B.C., Canada

Contact: Kim

Phone: 1-800-668-2280

Email: kimber@piidentistry.com Website: www.piidentistry.com

see Continuing Education p. 60

# CONTINUINGEDUCATIONBITE

#### **Continuing Education**

continued from page 59

**Toronto Implant Institute** 

Toronto Implant Institute
Natalie Y. Wong, DDS, FAAID, DABOI/ID
Implant Prosthetic Session: Traditonal to
Digital

Digital Implant Dentistry Internship
Guided Surgery and Guided Prosthetics™
for Immediate Full-Arch Implant
Restorations

Contact: Linda Shouldice Phone: 416-566-9855 Email: linda@ti2inc.com Website: www.ti2inc.com

Vancouver Implant Continuum

Continuing your MaxiCourse® journey One-year program that incorporates live patient surgery on your own patients with a review of everything within the AAID Vancouver MaxiCourse®

Contact: Andrew Gillies, Education

Coordinator Phone: 604-330-9933

Email: andrew@implantconnection.ca

Website: www.cditc.ca

# OUTSIDE NORTH AMERICA LOCATIONS

**Beirut Implant Dentistry Center** 

CE Courses Survey of Surgical and Prosthetic Implant Care Drs. Jihad Abdallah & Andre Assaf

Contact: Mahia Cheblac

Phone: +961 1 747650 or +961 1 747651

Fax: +961 1 747652

Email: beirutidc@hotmail.com

## AAID Active Study Clubs\*

AAID Bergen County Dental Implant Study Group

Location: Englewood, NJ Director: John Minichetti, DMD Contact: Lisa McCabe Phone: (201) 926-0619 Email: lisapmccabe@gmail.com

AAID Lake Superior Implant Study Club

Location: Ada, MN

Director: David Resnick, DDS Phone: 218-784-7119

Email: ddz@arvig.net

**Acadiana Southern Society** 

Location: Lafayette, LA

Director: Danny Domingue, DDS Website: www.acadianasouthernsociety.co

m/upcoming-meetings.html

Alabama Implant Study Club

Location: Brentwood, TN
Director: Sonia Smithson, DDS
Contact: Norma Jean Applebaum
Email: docnj4aisg@aol.com docnj4aisg@

aol.com Website: www.alabamaimplant.org

Bay Area Implant Synergy Study Group

Location: San Francisco, CA Director: Matthew Young, DDS

Calderon Institute Study Club

Location: Queens, NY /Oceanside, NY Director: Mike E. Calderón ,DDS Contact: Andrianna Acosta Phone: 631-328-5050

Email: calderoninstitute@gmail.com Website: www.calderoninstitute.com

**DHII Study Club of Georgia** 

Location: Atlanta, GA Director: David Han, DDS, MS

Contact: Frank Butler

Email: drfrankbutler@bellsouth.net Website: www.dhii.org/our-fees

Hawaii Dental Implant Study Club

Location: Honolulu, HI Director: Michael Nishime, DDS Contact: Kendra Wong

Email: mnishimedds@gmail.com
Website: www.honoluludentaloffice.com

Hughes Dental Implant Institute and Study Club

Location: Sterling, VA

Director: Richard E. Hughes, DDS

Contact: Victoria Artola Email: dentalimplant201@gmail.com

Implant Study Club of North Carolina

Location: Clemmons, NC Director: Andrew Kelly, DDS Contact: Shirley Kelly Phone: 3364143910

Email: shirley@dentalofficesolutions.com Website: www.dentalofficsolutions.com

Mid-Florida Implant Study Group

Location: Orlando, FL

Director: Rajiv Patel, BDS, MDS

Contact: Director Phone: 386-738-2006

Email: drpatel@delandimplants.com

Monmouth Dental Implants Study Group

Location: Lincroft, NJ

Director: Richard Mercurio, DDS

Contact: Marth Gatton

Email: marty@lincroftvillagedental.com Website: www.Lincroftvillagedental.com

SMILE USA® Center for Educational Excellence Study Club

Location: Elizabeth, NJ

Director: Shankar Iyer, DDS, MDS

Contact: Terri Baker

Email: dentalimplant201@gmail.com

#### CANADA

Vancouver Implant Continuum

Location: Surrey, BC, Canada Director: Williams Liang, DMD Contact: Andrew Gillies Phone: 604-330-9933 Email: andrew@implant.ca

Website: www.vancouvermaxicourse.com/i

mplant-continuum

#### INTERNATIONAL

**AICHI IMPLANT CENTER** 

Location: Nagoya, Aichi-Ken, Japan Director: Yasunori Hotta, DDS, PhD Website: www.hotta-dc.com/

**Beirut AAID Study Club** 

Location: Beirut, Lebanon

Director: Joe Jihad Abdallah, BDS, MScD

Cyprus implant Study Club

Location: Nicosia, Cyprus

Director: Nicolas Papadopoulos, DDS

Contact: Director Phone: +99606565

Email: Info@nicosiadentalcenter.com

Korean Dental Implant Institute

Location: Seoul, Korea Director: Jaehyun Shim, DDS Contact: Kyungim Yeom Phone: +82 10 2716 7249 Email: ykimichelle@gmail.com Website: www.kdi-aaid.com

<sup>\*</sup> This calendar section is available to any credentialed member of the AAID to post information about implant education courses offered by the member. The member must agree to provide the list of attendees to AAID in exchange for publication of the course in the calendar. Study Club listings are available only to Affiliated AAID Study Clubs. For information about becoming an Affiliated AAID Study Club, email education@aaid.com.

# Proven, Effective Marketing for Full-Arch Cases and Dental Implants



Through our proprietary marketing techniques clients average up to 12 full-arch cases per month, plus many other dental implant cases, at a low cost per case.

Our marketing is designed to not only attract volume patients interested in full-arch replacement and implants, it also "pre-sells" the prospective patient.

"Gilleard Dental Marketing has brought us dozens of cases valued from \$30,000 to \$50,000 per case." — Nadar Hawa, DMD

# CALL FOR A FREE MARKETING CONSULTATION FOR AAID MEMBERS



with Dental Marketing Expert Keith Gilleard

President of Gilleard Dental Marketing

# GILLEARD DENTAL MARKETING

Academy of General Dentistry	41
Biohorizons	2
Biolase	51
California Implant Institute	53
Dental Implant Technologies	.8,9
Gilleard Dental Marketing	61
Glidewell Laboratories	11
Hybridge	44
Officite	55
Osteogenics	64
Preat Corp	27
Tatum Surgical	13
Teeth Tomorrow	43
Treloar and Heisel	63
Versah	5
Washington DC Maxicourse®	37



Speakers: Dr. Dave Resnick | Dr. Dick Borgner | Dr. Stuart Orton-Jones August 2nd - 4th, 2018 | Seelbach Hilton | Louisville, KY

Register: http://alabamaimlant.org/seelbach

AAID Members: \$650 · Staff: \$250

Location: Seelbach Hilton Louisville, Kentucky

Rooms: \$159 per night 502-585-3200

Please mention Alabama Implant Study Group to get the group rate. Deadline for the room block is July 2, 2018

#### At the completion of this course, you will:

- · Learn how to treatment plan unusual bone deficiencies in the maxilla and mandible
- Learn how to plan bone graft sites for optimal implant position and prosthetic stress distribution
- Understand the values of blood supply as it pertains to flap design and bone augmentation success
- Understand how to treatment plan a segmental osteotomy
- Understand how to successfully navigate challenging bone deficiencies in the maxillary sinus, maxillary anterior and mandible
- Understand how to perform large palatal flaps, large vertical and horizontal releasing flaps and maintain blood supply
- Understand temporization protocols for surgical and prosthetic predictability
- Understand and perform appropriate aseptic protocols to avoid surgical complications, including how to set up an aseptic field for surgery
- And much more

AAID NEWS is a quarterly publication of the American Academy of Implant Dentistry. Send all correspondence regarding the newsletter to AAID, 211 East Chicago Avenue, Suite 750, Chicago, IL 60611 or by email to editor@aaid.com. Please notify AAID and your postmaster of address changes noting old and new addresses and effective date. Allow 6-8 weeks for an address change.

The acceptance of advertising in the AAID News does not constitute an endorsement by the American Academy of Implant Dentistry or the AAID News. Advertising copy must conform to the official standards established by the American Dental Association. Materials and devices that are advertised must also conform to the standards established by the United States Food & Drug Administration's Sub-Committee on Oral Implants and the American Dental Association's Council on Dental Materials and Equipment Acceptance Program.

It is the policy of the American Academy of Implant Dentistry that all potential advertisements submitted by any person or entity for publication in any AAID media must be deemed consistent with the goals and objectives of the AAID and/or ABOI/ID, within the sole and unbridled discretion of the AAID and/or ABOI/ID. Any potential advertisement deemed to be inconsistent with the goals and/or objectives of the AAID shall be rejected.

you know the relief your patients experience When they finally realize they are in the

# right hands?

# we do.

Because our clients feel the same way about us. As a financial services provider to dental and medical professionals across the country, we assist thousands of clients from residency to practice and through retirement with a comprehensive suite of financial services, custom-tailored advice, and a strong national network focused on delivering a higher level of service.



CALL US 800.345.6040

Treloar & Heisel, Treloar & Heisel Wealth Management, and Treloar & Heisel Risk Management are all divisions of Treloar & Heisel, Inc. Investment Advice offered through WCG Wealth Advisors, LLC, a Registered Investment Advisor doing business as Treloar & Heisel Wealth Management. Treloar & Heisel Wealth Management is a separate entity from The Wealth Consulting Group and WCG Wealth Advisors, LLC. Insurance products offered separately through Treloar & Heisel and Treloar & Heisel Risk Management.





# FIND STRENGTH IN NUMBERS

- 40+ scientific publications
- ▶ 20+ years of successful clinical use
- 0.3 mm horizontal bone loss 1-year postextraction using The Cytoplast™ Technique for ridge preservation¹
- 0 infections in two separate studies treating a total of 696 extraction sites using Cytoplast™ dPTFE membranes in an exposed technique<sup>2,3</sup>

#1 choice of specialists for ridge preservation & ridge augmentation



\*For more information, visit osteogenics.com/TXTscience